Population and Habitat Viability Assessment for The Kihansi Spray Toad 14-17 May 2007 Bagamoyo, Tanzania







Cover and interior photos courtesy of Tim Herman, Toledo Zoo.

A contribution of the IUCN/SSC Conservation Breeding Specialist Group

© Copyright 2008 CBSG

IUCN encourages meetings, workshops and other fora for the consideration and analysis of issues related to conservation, and believes that reports of these meetings are most useful when broadly disseminated. The opinions and views expressed by the authors may not necessarily reflect the formal policies of IUCN, its Commissions, its Secretariat or its members.

The designation of geographical entities in this book, and the presentation of the material, do not imply the expression of any opinion whatsoever on the part of IUCN concerning the legal status of any country, territory, or area, or of its authorities, or concerning the delimitation of its frontiers or boundaries.

CBSG. 2008. *Population and Habitat Viability Assessment for the Kihansi Spray Toad.* IUCN/SSC Conservation Breeding Specialist Group: Apple Valley, MN.

To order additional copies of *Population and Habitat Viability Assessment for the Kihansi Spray Toad*, contact the CBSG office: <u>office@cbsg.org</u>, 001-952-997-9800, <u>www.cbsg.org</u>.

Population & Habitat Viability Assessment (PHVA) for the Kihansi Spray Toad 14-17 May 2007 Bagamoyo, Tanzania

CONTENTS

1.	Executive Summary & Timeline	1
2.	Invitation & Agenda	9
3.	Issues Paper	17
4.	Working Group Report: Cause of Decline	24
5.	Working Group Report: Habitat Issues	39
6.	Working Group Report: Project Management, Organization, & Rescue Conflicts	43
7.	Working Group Report: Captivity, Disease, & Reintroduction	53
8.	Working Group Report: Modeling	67
9.	Appendix I : Habitat Group Notes	83
10.	Appendix II: Participant List	89
11.	Appendix III: Participant Questionnaire Responses	99

Kihansi Spray Toad PHVA

Bagamoyo, Tanzania 14-17 May 2007

Final Report



Section 1 Executive Summary & Timeline

Kihansi spray toad PHVA

Executive Summary and Timeline

With a precipitous decline in detectability of the Kihansi Spray Toad and other amphibians in the Kihansi Gorge, and wild and captive populations having a history of health problems, the prospects for the survival of the species looked in serious doubt. A Population & Habitat Viability Assessment (PHVA) workshop was held in Bagamoyo Tanzania from 14-17 May 2007 in order to promote a structured dialogue among key stakeholders that will result in (a) an extinction risk assessment model based upon in-depth analysis of information on the life history, population dynamics, ecology, and history of the population; (b) detailed management and research recommendations (c) inputs to the preparations of a KST recovery plan. The workshop was designed to capture the best expert opinion and guidance on how the existing and emerging KST management challenges could be handled by way of developing a KST recovery plan to ensure long-term survival of this critically endangered species.

A total of 60 participants (7 journalists and 53 experts) from academia, government, NGOs, industry, and the private sector convened from 5 countries, bringing with them valuable expertise specific to amphibians (husbandry, management, health, biosecurity, conservation), the gorge (ecology, hydrology, land use, hydroelectric), reintroduction, population modeling, and other key disciplines with aspects specific to Tanzania, such as resource management, regulatory agencies, policy and permitting. The group collectively identified the outstanding issues to be addressed, and then arranged them into 5 working groups:

- 1. Determining the cause of decline
- 2. Habitat issues
- 3. Project management, organization, and resource conflicts
- 4. Captivity, disease, and reintroduction
- 5. Population modeling

Cause of Decline

The cause of the June 2003 wild population crash is unknown. Currently three prominent hypotheses exist, but other unknown factors need to be considered. The main possibilities proposed are that 1) release of toxic substances during flushing of the dam resulted in the decline, 2) that an outbreak of chytridiomycosis, caused either (a) by endemic infection exacerbated by cofactors, possibly including toxins, or (b) by a locally exotic pathogen recently introduced to a naïve KST population, caused the decline. In addition factors such as habitat alteration and human impacts causing or contributing to the decline have been proposed as alternative hypotheses, but have been excluded by inspection of the evidence provided in the timeline constructed during the course of the PHVA workshop. Resources must be invested into determining the cause(s) of decline if effective mitigation and successful reintroduction are to take place.

Habitat Issues

Construction and operation of the dam continue to modify the KST habitat. This group proposes such counter-measures as initiating long-term studies to better understand the ecology of this unique ecosystem, improving management of the upper catchment to increase the natural flow of

water to the Kihansi River, and increasing the area covered by the misters in a manner that simulates the natural gradient decreasing away from the river/falls.

Project Management, Organization, and Resource Conflicts

This group addressed inappropriate land and water use in the catchment area, insufficient sectoral coordination for investment plan, and inadequate coordination among implementing agencies. Solutions included operationalizing the Landscape Wide Conservation Plan, cooperating with Eastern Arc Mountains Conservation Project, developing land use plans, law enforcement, monitoring and controlling activities in the gorge, enforcing the Environmental Management Act, improving agricultural practices, ensuring active participation of local communities in investment planning and implementation, and developing a multi-sectoral implementing team.

Captivity, Disease, and Reintroduction

The greatest challenge for this group was that the captive population has suffered several crashes and is currently the same size as when it was founded, and these animals have not been maintained under adequate biosecurity to ensure that they can be returned to Tanzania without foreign pathogens. Improved husbandry/management and increased space were proposed to help grow the captive population while increased biosecurity and screening/diagnostics can help ensure that any animals returned are as 'clean' as possible. Genome resource banking was also discussed. A reintroduction program (if possible) would require a comprehensive plan, feasibility studies, returning 'clean' surplus animals from the US to a biosecure facility in Tanzania with trained staff, controlled exposure tests in captivity between these animals and naïve natives, monitored soft releases, protection, and long-term monitoring. Independent of a reintroduction program, it is possible to send a small number of animals back to Tanzania as soon as February 2008 for publicity purposes.

Population Modeling

A population model was designed to assess the viability of the KST both in captivity and in the wild following a reintroduction program. The baseline model indicated that both the Toledo and Bronx populations increase significantly in the first 3 years and then stabilise at what appears to be a relatively sustainable population ($r = 0.43 \pm 0.98$) given the estimates of carrying capacity available. The average probability of extinction is 0.149 (for Toledo and Bronx combined), which implies only a 75% chance of survival in captivity under current conditions. Genetic Heterozygosity (H) after 50 years was calculated at 0.83, which indicates a somewhat undesirable loss of genetic diversity (relative to the target H of 0.90 ideally in captivity). The model indicated that the KST has a strong capacity for increase and recovers quickly after catastrophic events. The modelling also showed that the best case scenario overall was for the captive populations to be maintained in the USA and excess KST relocated to the Kihansi Research Center and from there, excess KST reintroduced into the Gorge.

Finally, the timelines for implementation from each group were merged to create a collective plan (below).

Timeline

Captivity, disease, reintroduction - blue Cause of decline - red Habitat - green Project management - black

Date	Activity	Primary responsibility	Comment
14-17 May 2007	PHVA	NA	
May 2007	Improve the management of the upper	Kilolo, Mufindi District Executive	
	catchment to increase flow of water to	Directors (DED) (Kirungo and Magoma)	
	Kihansi River		
	Continue monitoring environmental flow	RBWO, TANESCO	
	Continue collecting meteorological data,	RBWO, TANESCO, NEMC/LKEMP	ongoing
	repair defective equipment		
June 2007	Determine designs and commissioning of	Sarunday	
	biosecure facility @UDSM		
	Start approvals at UDSM and Wildlife		
	Division		
	Zoos begin "toad cleaning" process	Bronx and Toledo zoo staff	
	Apply for US, TZ, CITES export/import		
	permits, approvals		
	Begin creating a database of available	Peter Hawkes (Africa) Dee (USA)	
	tissues from 2003 and earlier KST		
	specimens and other species		
July 2007	ID husbandry trainees	Sarunday	
1	Begin increasing awareness and	National Environment Management	
	sensitization about the LWCP plan, up	Council (NEMC), Prime Minister Office	
	scaling community grant schemes to cover	Regional Administration Local	
	the entire catchment area, preparing action	Government (PMO - RALG), Rufiji Basin	
	plans for other components of LWCP	Water Office (RBWO) and Ministry of	
		Agriculture.	
1	Begin Eastern Arc Mountains	PMO – RALG (District)	
	Conservation Project MOU		
August 2007	Complete KST husbandry manual	Borek, Herman	
	Initiation of proposal for reintroduction	Ministry of Natural Resources & Tourism	
	plan	(Wildlife Division)	
15	Compilation of KST timeline finished	Bill Newmark	
	Check for sediment flushing high flow	Bill Newmark	
	releases prior to June 2003		
September 2007	Develop processes and tools to create	Odum, Pramuk	
	biosecure population		
	Completed comprehensive disease survey	Hawkes, McAloose, Shellabarger	
	of in situ and ex situ amphibian		
	populations		
	Improved and expanded disease	Pessier, McAloose, Shellabarger	
	diagnostics and treatment options		
	Finish database of available tissues from	Hawkes and McAloose	
	2003 and earlier KST specimens and other		
	species		
October 2007	TZ trainees attend Amphibian Biology and	Sarunday, Odum, Pramuk	
	Management school in Toledo and stay for		
	extended training at Bronx and Toledo		
	with KST		
	Possible approval for facility at UDSM	Sarunday	
	Complete diet analysis	Hawkes, Shellabarger	
November 2007	Begin testing sediment in dam for toxins	Bill Newmark, Peter Hawkes	
	and heavy metals; replicate high flow		
	release and monitor chemicals released in		
	spray/deposited in wetlands; possibly		
	monitor insects, check literature and		
	possibly test on frogs.		


Date	Activity	Primary responsibility	Comment
	Begin conducting pathologic examination of available tissues from 2003 and earlier specimens (pesticides, heavy metals and check for lesions consistent with exposure).	Pessier	
	Begin surveys of preserved materials to test whether chytrid was previously in the area	Ché Weldon	
December 2007	"Clean" frogs in USA	Pessier, McAloose, Shellabarger	
••••	Permits cleared in US and TZ		
2008 January 2008	Facility ready at UDSM	Sarunday	
January 2008	Testing of "clean" toads in US	Pessier, McAloose, Shellabarger	
	Finish increasing awareness and sensitization about the LWCP plan	National Environment Management Council (NEMC), Prime Minister Office Regional Administration Local Government (PMO – RALG), Rufiji Basin Water Office (RBWO) and Ministry of Agriculture.	
	Finish Eastern Arc Mountains Conservation Project MOU	PMO – RALG (District)	
February 2008	10-30 KST arrive in TZ for testing and practical care at UDSM	Sarunday, Odum, Pramuk	
	Feasibility study complete, proceed with, or modify reintroduction plans	Ministry of Natural Resources & Tourism (Wildlife Division)	
April 2008	Finish pathologic examination of available tissues from 2003 and earlier specimens (pesticides, heavy metals and check for lesions consistent with exposure).	Pessier	
May 2008	Testing of TZ KST		
	More frogs from USA as available	Odum, Pramuk	
	Begin increasing the area receiving flow from the sprinklers in a gradient	Sarunday	
July 2008	Finish testing sediment in dam for toxins and heavy metals; replicating high flow release and monitoring of chemicals released in spray/deposited in wetlands; possibly monitor insects, check literature and possibly test on frogs.	Bill Newmark, Peter Hawkes	
	Finish up scaling community grant schemes to cover the entire catchment area, preparing action plans for other components of LWCP	National Environment Management Council (NEMC), Prime Minister Office Regional Administration Local Government (PMO – RALG), Rufiji Basin Water Office (RBWO) and Ministry of Agriculture.	
September 2008	KST transfer from UDSM to Kihansi	Sarunday	
October 2008	Long term studies: Hydrology including spray, Botany, Zoology, Land Use, Soil, Impact of community resource use on the gorge, Water quality, and conservation introduction conditions	NEMC (Lilian Lukambuzi)	
December 2008	End surveys of preserved materials to test whether chytrid was previously in the area	Ché Weldon	
2009			
September 2009	Release of first KST to Kihansi gorge	Sarunday	
Activities dependent on other factors	captive experiment with e.g. high spray and low spray to watch development of disease	Toledo/Bronx Zoos	dependant on availability of experimental subjects
	Prepare and implement participatory land use plan	District Councils, Village Government	1.5 years from start
	Embank on serious tree planting	District Councils, Village Government, and Private sector	1 year from start
	Strengthen law enforcement	Forest and Beekeeping and Local Government, Village Government	1 year from start
	Identify and promote alternative income generating activities	Local District Council	1 year from start

Date	Activity	Primary responsibility	Comment
	Enforce existing entry regulation, upgrade the	TANESCO, NEMC, Forestry and	1 year from start
	Kihansi gorge to high conservation status like	Beekeeping Division	
	nature reserve Strengthen law enforcement unit for EMA	District Councils, Village Level	1 year from start
	Conduct Inventory of agrochemicals used in	District Councils, Vinage Level District Councils, Ministry of Agriculture	1 year from start
	the area, training people in use and handling of agrochemicals	District Councils, Ministry of Agriculture	i year nom start
	Strengthen agriculture extension services	District Council, Ministry of Agriculture,	1 year from start
	Intensify soil and water conservation practices in the area	District Councils, Ministry of Agriculture, Village Government	6 months from start
	Initiate organic farming demonstration plots, create awareness on importance of organic farming	Ministry of Agriculture, District Council	1 year from start
	Conducting inventory of water user and abstractions	RBWO	1 year from start
	Conduct water quality monitoring	RBWO, UDSM	1 year from start
	Install new meteorological station	RBWO, TANESCO, NEMC/LKEMP	1 year from start
	Acquire and install atmospheric deposition network facility	RBWO, TANESCO, NEMC/LKEMP	1 year from start
	Putting in place a functional framework to clear investment	NEMC, District Council, Private Sector	1 year from start
	Capacity building of communities to be able to participate in investment planning and implementation	NEMC, District Council, Private Sector	1 year from start
	Strengthen law enforcement units for EMA	VPO, NEMC	1 year from start
	Train local authority personnel in EIA and Monitoring	VPO, NEMC	1 year from start
	Create a functional multisectoral project implementing team	VPO, NEMC	3 months from start
	Involve all the necessary stakeholders in project formulation	Investors, NEMC, TIC	3 months from start

Kihansi Spray Toad PHVA

Bagamoyo, Tanzania 14-17 May 2007

Final Report



Section 2 Invitation & Agenda



NATIONAL ENVIRONMENT MANAGEMENT COUNCIL (NEMC)



LOWER KIHANSI ENVIRONMENTAL MANAGEMENT PROJECT (LKEMP) NATIONAL WORKSHOP POPULATION AND HABITAT VIABILITY ASSESSMENT (PHVA) FOR THE KIHANSI SPRAY TOAD

PARADISE HOTEL, BAGAMOYO MAY 14-17, 2007

Dear Colleague,

You are invited to attend the Kihansi spray toad Population and Habitat Viability Assessment (PHVA) to be held in Bagamoyo, Tanzania from 14-17 May 2007. As you know, we are in the midst of an amphibian extinction crisis. A third of the world's 6,000 amphibian species are threatened with extinction. The status of many more is unknown but believed to be imperiled, bringing the percentage of threatened species potentially as high as 50%. This is significantly more than any other group of organisms: by comparison, 12% of bird species and 23% of mammal species are threatened. Recent amphibian extinctions exceed 120 species and one entire family is already lost. The IUCN has urged that "All Critically Endangered and Extinct in the Wild taxa should be subject to *ex situ* management to ensure recovery of wild populations." (IUCN, 2002). Comparable calls to action are included in the Global Amphibian Assessment and other IUCN documents. Without immediate captive management as a stopgap component of an integrated conservation effort, hundreds of species will become extinct.

The Kihansi spray toad (*Nectophrynoides asperginis*) appears to be one such species on the brink of extinction. Endemic to 2.0 hectares of spray zone in the Kihansi Gorge in south-central Tanzania, its habitat was decimated by dam construction from 1996-2000 and amphibian chytrid fungus in ~2003. Wild populations plummeted from tens of thousands to a few per year in a couple months. Although an *ex situ* assurance population of 500 animals was established in 2000, numbers fell steadily for 4 years reaching ~15% of the original size. The population size has been rising since 2005 and is now approaching initial levels.

With *in situ* and *ex situ* programs facing continued challenges, a recovery strategy is urgently needed. This PHVA workshop is designed to generate extinction risk assessments based upon in-depth analysis of information on the life history, population dynamics, ecology, and history of the populations, and to develop detailed management and research recommendations. We hope you will participate in this important effort. You are also invited to join us for a field trip to the Kihansi Gorge 10 -12 May.

As space is limited, we ask that you let us know immediately if you plan to attend the workshop and/or gorge trip. **Please register by contacting Kevin Zippel at <u>KevinZ@AmphibianArk.org</u>.** We have a limited budget for this workshop, and we hope that support will be available from your institution. However, if you require financial assistance from the organizers please contact us immediately. Please forward to us the contact information of anyone else you think needs to be invited to this meeting. We are particularly interested in experts on this species, but also experts in amphibian biology and reintroductions in general.

In preparation for this workshop, we also ask that you send us all data, papers (published or not), and any other information on this species. This information will be assembled into a Briefing Book, which will be provided to all participants prior to their arrival, and pertinent life history data will be extracted for use in computer modeling of population dynamics. Please send this information to the organizers by 15 April 2007. Please, do not let your valuable data (or other data about which you are aware) be omitted from the important analyses and deliberations to occur at the meeting. Thank you for your prompt reply, WilfrSarunday and Kevin Zippel

We Son KC Zippel

LOWER KIHANSI ENVIRONMENTAL MANAGEMENT PROJECT (LKEMP)

NATIONAL WORKSHOP

POPULATION AND HABITAT VIABILITY ASSESSMENT (PHVA) FOR THE KIHANSI SPRAY TOAD (KST)

AGENDA PARADISE HOTEL, BAGAMOYO May 14-17, 2007

WORKSHOP OBJECTIVES: generate extinction risk assessments based upon in-depth analysis of information on the life history, population dynamics, ecology, and history of the populations; prepare detailed management and research recommendations and develop a KST Population Recovery Plan.

Foreign guests travelling to Kihansi Gorge should be arriving on May 9¹. Transportation from the airport to a suitable hotel in Dar es Salaam and later to Kihansi (May 10-13) will be arranged by the LKEMP. Local and Foreign participants who will not travel to Kihansi Gorge are expected to arrive at the venue (travelling from Dar es Salaam to Bagamoyo) on the 13th.

DAY ONE, MONDAY 14 TH MAY 2007 SESSESION 1: Chairperson: Permanent Secretary - VPO				
TIME	ACTIVITY	RESPONSIBLE PERSON/PARTY		
7:00-8:00am	BREAKFAST	ALL		
8:00-8:30 am	Arrival of participants, registration and announcements	Secretariat (VPO & MNRT)		
8.30 – 9.00 am	Briefing Remarks	Mr. B. Baya, Ag DG NEMC		
9:00 – 9:20 am	Introduction and Welcome Remarks	Permanent Secretary (PS) – Vice President's Office		
9:20 – 9:30am	Statement by the World Bank speaking on behalf of the Donor Community	Country Director, World Bank		
9:30 – 9:40am	OFFICIAL OPENING SPEECH	Hon.Prof. Mwandosya (MP) Minister of State (Environment) - VPO		
9:40 – 9:45am	Vote of Thanks	Mr. Salahe Pamba - PS – Ministry of Natural Resources and Tourism		
	participant introductions			
9:45am – 10:15am	Keynote Address: Conservation Breeding Specialist Group and the Kihansi Spray Toad (KST) PHVA workshop process	Ms. Yolan Friedmann, CBSG		

¹ We are planning to organize an optional field trip to Kihansi Gorge via the Mikumi National Park in Morogoro probably from May 10-12, 2007 This is intended to give key participants first hand knowledge of the Kihansi Gorge Spray wetlands

10:15am –	Keynote Address: Using Simulation	Ms. Kerryn Morrison, CBSG
10:45am	Models for PVA and PHVA	
10:45am –	KST natural History and the LKEMP	Prof. Kim Howell & Dr. W. Sarunday
11:00am	interventions in-situ	
	Population trend and Status of Captive	Mr. Andy Odum, Toledo Zoo
	populations at the Bronx and Toledo zoos	
11:00 - 11:30	GROUP PHOTO and	
	TEA/Coffee Break	ALL
11:30am –	Chytrid Fungus and the and the Kihansi	Dr. Che Weldon, North-West
12:00pm	Gorge	University
12:00pm –	Reintroduction science	Dr. Pritpal Soorae, Reintroduction
01:00pm		Specialist Group
01:00-1:30pm	LUNCH	ALL

SESSION 2 Chairperson: Director of Wildlife

01:30- 02:00pm	Biosecurity, hygiene, ex-situ facilities for the Kihansi captive breeding center	Mr. Gerry Marantelli, Amphibian Research Centre
OPEN	Preliminary development of the KST baseline model, Discussion of goals, and Identification of outstanding issues in baseline model	Facilitators Ms. Yolan Friedmann and the IUCN/CBSG team
OPEN	Identify and theme key issues	Facilitators Ms. Yolan Friedmann and the IUCN/CBSG team
OPEN	Working group instructions and formation	Facilitators Ms. Yolan Friedmann and the IUCN/CBSG team
-6:00pm		
6:00-7:00pm	DINNER	ALL
evening	open	

Tasks to be completed over the following 2.5 days

- Task 1a:Amplify the issues within your group's topic to ensure they are clear and
understandable. This is not the time to develop solutions or actions or research
projects for the problems. This will be done in later steps in the process.
- **Task 1b:**Consolidate, where appropriate, the ideas generated in the first step. Write a one
or two sentence 'problem statement' for each issue. Retain a list of the individual
issues under the problem statement.
- **Task 1c:**Prioritize problem statements.
- Task 2:Data assembly and analysis. Begin an exhaustive process to determine the facts
and assumptions that are pertinent to your group's issues. What do we *know*?
What do we *assume* we know? How do we justify our assumptions? What do we
need to know?

- Task 3: Brainstorm, and then prioritize, potential solutions for each high priority problem.
- **Task 4:**Translate potential solutions into population model input data.
- Task 5:Develop and prioritize recommendations for implementation of preferred
solutions
- Task 6:Prepare detailed action steps for each top priority recommendation and
Develop a KST Recovery Plan.

DAY TWO, TUESDAY 15TH MAY 2007 SESSESION 3: Chairperson: CBSG

TIME	ACTIVITY	RESPONSIBLE PERSON/PARTY				
7:00-8:00am	BREAKFAST	ALL				
8:00-10:00am	Working Group Session: Task 1:					
	Amplification of issues and problem	Facilitators				
	statement development	Ms. Yolan Friedmann and the				
		IUCN/CBSG team				
10:00-10:30am	Plenary Session: Working group reports					
10:30-10:45am	COFFEE/TEA BREAK	ALL				
10:45-12:30pm	Working Group Session: Task 2: Data	Facilitators				
	assembly and analysis	Ms. Yolan Friedmann and the				
		IUCN/CBSG team				
12:30-1:00pm	Plenary Session: Working group reports					
1:00–1:30pm	LUNCH	ALL				
1:30-3:00pm	Working Group Session: Task 3:	Facilitators				
	Brainstorming of potential solutions	Ms. Yolan Friedmann and the				
		IUCN/CBSG team				
3:00-3:30pm	Plenary Session: Working group reports					
3:30-3:45pm	COFFEE/TEA BREAK	ALL				
3:45-5:30pm	Working Group Session: Task 4:	Facilitators				
	Translation of potential solutions into	Ms. Yolan Friedmann and the				
	population model input data	IUCN/CBSG team				
5:30-6:00pm	Plenary Session: Working group reports	Group Chairpersons				
6:00-7:00pm	DINNER	ALL				
evening	open					
DAY THREE, WEDNESDAY MAY 16 TH MAY 2007						
	SESSESION 4: Chairperson: CBSG					
TIME	ACTIVITY	RESPONSIBLE PERSON/PARTY				
7:00-8:00am	BREAKFAST	ALL				

Facilitators

Working Group Session: Task 5:

8:00-10:30am

DEPARTURE TO DAR ES SALAAM AND OVERSEAS					
DAY FIVE, FRIDAY 18 TH MAY 2007					
1.40 – 2.00pm	Closing Statement	Minister - MNRT			
	Resources and Tourism(MNRT)	-			
1:30 – 1:40pm	OFFICIAL WORKSHOP CLOSING Welcoming Minister, Minister of Natural	Chairperson			
01.00–1.30pm		ALL			
01:00-1:30pm	partners LUNCH	IUCN/CBSG team ALL			
	further work by PHVA participants and	Ms. Yolan Friedmann and the			
12:30-1:00pm	Plenary Session: Plans and strategies for	Facilitators			
10:45-12:30pm	continue Task 6				
10:30-10:45am	COFFEE/TEA BREAK	ALL			
8:00-10:30am	recovery plan development, finalization of working group reports	Ms. Yolan Friedmann and the IUCN/CBSG team			
7:00-8:00am	BREAKFAST continue Task 6: Continued KST	ALL Facilitators			
TIME		RESPONSIBLE PERSON/PARTY			
	SESSESION 5: Chairper	son: CBSG			
DAY FOUR, THURSDAY 17 TH MAY 2007					
evening	open				
6:00-7:00pm	DINNER	IUCN/CBSG team			
	recommendation prioritization	Ms. Yolan Friedmann and the			
5:30-6:00pm	Plenary Session: Workshop	Facilitators			
3:45-5:30pm	continue Task 6				
3:30-3:45pm	COFFEE/TEA BREAK	ALL			
	begin development of KST recovery plan	IUCN/CBSG team			
1.00 0.00pm	Revision of priority recommendations,	Ms. Yolan Friedmann and the			
1:30-3:30pm	Working Group Session: Task 6:	Facilitators			
01:00-1:30pm	revised population models LUNCH	ALL			
	on recommendations and presentation of	Ms. Yolan Friedmann and the IUCN/CBSG team			
12:30-1:00pm	Plenary Session: Working group reports	Facilitators			
10:45-12:30pm	continue Task 5				
10:30-10:45am	COFFEE/TEA BREAK	ALL			
	preferred solutions				
	recommendations for implementation of				
		IUCN/CBSG team			
	Revision of solutions based on model results, and development of	Ms. Yolan Friedmann and the IUCN/CBSG team			

Kihansi Spray Toad PHVA

Bagamoyo, Tanzania 14-17 May 2007

Final Report



Section 3 Issues Paper

THE UNITED REPUBLIC OF TANZANIA



VICE PRESIDENT'S OFFICE

LOWER KIHANSI ENVIRONMENTAL MANAGEMENT PROJECT (LKEMP) IDA CREDIT No. 3546 – TA

ISSUES PAPER FOR THE PROPOSED POPULATION AND HABITAT VIABILITY ASSESSMENT (PHVA) WORKSHOP FOR THE PREPARATION OF RECOVERY PLAN FOR THE KIHANSI SPRAY TOAD (*NECTOPHRYNOIDES ASPERGINIS*)



LKEMP April, 2007

LOWER KIHANSI ENVIRONMENTAL MANAGEMENT PROJECT (LKEMP): THE FUTURE OF NECTOPHRYNOIDES ASPERGINIS, THE **KIHANSI SPRAY TOAD (ANURA: BUFONIDAE)**





Original KST habitat at Kihansi Gorge, Tanzania KST in captivity at the Toledo zoo, USA

ISSUES PAPER

Discussion topics planned for the LKEMP PHVA workshop for the Kihansi spray toad, 13–18 May 2007

Included Acronyms: CBSG (Conservation Breeding Specialist Group); IUCN (World Conservation Union); KST (Kihansi spray toads); LKEMP (Lower Kihansi Environmental Management Project); PHVA (Population and Habitat Viability Assessment); SVL (snout-vent length); VPO (Vice-President's Office).

INTRODUCTION:

The purpose of this paper is to provide a brief background on the KST and identify issues that will be raised at the PHVA workshop in Tanzania in May 2007. The workshop will consist of approximately 45-55 individuals who will assemble in Bagamovo for four days to discuss crucial issues relating to future in-situ and ex-situ propagation success of this species as well as understanding the requirements for potential future reintroduction of KSTs to their native habitat. Invitees hail from the World Bank, South Africa and other international institutions; however, most (36) participants are from Tanzania and represent several in-country governmental agencies, universities, and wildlife groups. All participants have expertise on one or more key aspects of KST management, population genetics, in and ex situ conservation, natural history, epidemiology, and/or other relevant conservation areas. Participation of both in-country and

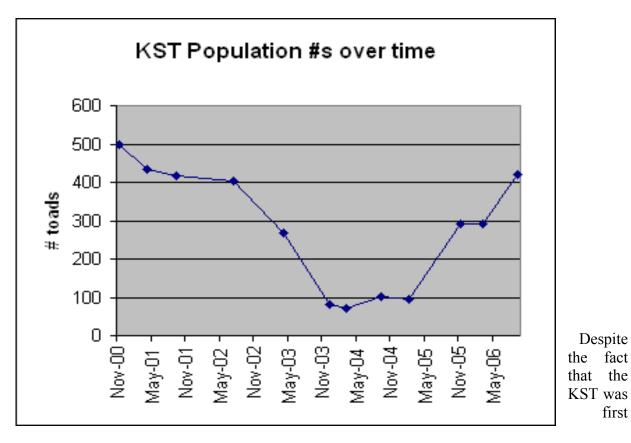
international scientists and other individuals and their continued collaboration will be crucial for ensuring the perpetual survival of the KST.

BACKGROUND:

The World is in the midst of an amphibian extinction crisis. A third of the world's 6,000 amphibian species are threatened with extinction. The status of many more is unknown but believed to be imperiled, bringing the percentage of threatened species potentially as high as 50%. This is significantly more than any other group of organisms: by comparison, 12% of bird species and 23% of mammal species are threatened. Recent amphibian extinctions exceed 120 species and one entire family is already lost. The IUCN has urged that "All Critically Endangered and Extinct in the Wild taxa should be subject to *ex situ* management to ensure recovery of wild populations." (IUCN, 2002). Comparable calls to action are included in the Global Amphibian Assessment and other IUCN documents. Without immediate captive management as a stopgap component of an integrated conservation effort, hundreds of species will become extinct.

The Kihansi spray toad (*Nectophrynoides asperginis*) appears to be one such species on the brink of extinction. Endemic to 2.0 hectares of spray zone in the Kihansi Gorge in south-central Tanzania, its habitat was decimated by dam construction from 1996-2000 and amphibian chytrid fungus in ~2003. Wild populations plummeted from tens of thousands to a few per year in a couple months. Although an *ex situ* assurance population of 500 animals was established in 2000, numbers fell steadily for 4 years reaching ~15% of the original size. The population size has been rising since 2005, and today, populations of this toad are thought to be limited to the two remaining captive zoo populations, currently totaling 460 individuals (see the population dynamic graph below).

As of 12 February 2007, the current census at the Bronx zoo (the WCS) is comprised of a sex distribution of 43.51.185 ($\mathbf{n} = 279$) and that of Toledo Zoo is comprised of 62.62.57 ($\mathbf{n} = 181$). It is important to note that animals mixed between generations, individual identities and generation no longer identifiable for discrete census calculations.



taxonomically described only nine years ago (Poynton et al., 1998), it is listed as Critically Endangered (CR) by the IUCN and may be extinct in the wild (Krajick, 2006). This bufonid is notable as it bears live young—a highly unusual reproductive strategy among anurans. The females retain their fertilized eggs and larvae in their oviducts until the toadlets are born as miniature, grey versions of the adults (Channing et al., 2006). Historically, this species was abundant, with a population of approximately 17,000 individuals (Lee et al., 2006). In 1999 the population began to decline as the result of several causes, including the disappearance of their waterfall spray zone habitat resulting from the construction of a hydroelectric dam and confirmed presence of chytridiomycosis (chytrid), a newly discovered fungal pathogen that quickly can kill entire populations of frogs. The limited distribution and low fecundity of this species, coupled with chytrid infection and extreme habitat alteration, have culminated in its precipitous decline.

In 2000, 499 adult KST were transported from Tanzania to the United States with the hope of propagating stable captive assurance colonies. These founders formed an ex situ population that was divided among several zoos in the U.S., among them being the two institutions where they remain today, the Toledo Zoo and Bronx Zoo.

The last two sightings of the Kihansi spray toad in the wild were in May of 2005 when a biologist claimed to see one individual (Krajick, 2006). Despite several surveys since that time there have been no confirmed sightings. As a result, several scientists suspect that the KST may be hibernating or extinct in the wild. However, habitat studies conducted so far indicates that with the functioning of the primary and secondary sprinkling system the original vegetation, other amphibian species and insect communities are slowly returning to pre-diversion state.

With *in situ* and *ex situ* programs in such a precarious state, a KST recovery plan and management strategy is urgently needed. This PHVA workshop is designed to generate

extinction risk assessments based upon in-depth analysis of information on the life history, population dynamics, ecology, and history of the populations, and to develop a KST Recovery Plan.

LKEMP PHVA WORKSHOP ISSUES:

The government of Tanzania through the VPO and the LKEMP intends to apply a portion of the World Bank/IDA credit/ grant to organize a Population and Habitat Viability Assessment (PHVA) workshop at Bagamoyo Tanzania from 13-18 May 2007 with a view to developing a comprehensive KST recovery plan. The PHVA is a collaborative effort that will involve a wide range of stakeholders including the World Bank, the CBSG/AArk, and the AZA, researchers, scientists, and animal keepers and others with expertise on the conservation and management of the KST. While convened, participants will discuss measures necessary for continued ex situ propagation success as well as the potential future reintroduction of this species into its native habitat. For example, discussions are urgently needed to determine whether or not any individuals survive in the wild, and if they are whether or not chytridiomycosis is still present in any remaining individuals. If no remaining KST are found, the presence of chytrid in other sympatric anuran species must be determined.

Issues to be discussed at the workshop will include:

1. Ex - situ management

- ✤ the science of ex situ propagation
- translating ex situ science from the US into developing an in-country ex situ facility
- ✤ AArk recommended biosecurity measures
- unique challenges of an in-country ex situ propagation program
- guidelines for training in-country propagation teams
- population genetics as it pertains to ensuring heterozygosity

2. Re-introductions

- obstacles of reintroduction and its long term viability
- ✤ IUCN guidelines for reintroduction
- ✤ socio-economic and legal requirements for reintroduction
- habitat assessment in the Kihansi Gorge
- implications of the artificial spray zone
- potential vs. real threats of chytridiomycosis in the Kihansi Gorge
- scientific advancements in the effective treatment of chytrid
- ✤ availability of suitable release stock
- steps necessary for potential reintroduction
- developing a timeline and budget to reach ultimate goal of reintroduction

3. Capacity Building for maintaining captive populations of critically endangered species in Tanzania

- Skills, competencies and training requirements for effective captive husbandry in Tanzania
- Availability of training opportunities abroad
- guidelines for training in-country propagation teams
- Mechanisms for linking in-situ and ex-situ processes (both in Tanzania and the US)

4. Recovery Plan for the KST

- KST information: description, distribution, habitat, current conservation status, life history and Ecology
- Previous recovery actions pre diversion and post commissioning autecological surveys, research and monitoring, captive breeding, genetic studies at the zoos, etc.
- Ability of KST to recover and other species management issues, e.g. the presence of Chytrid fungus *Batrachochytrium*, invasion by weed plant species in the spray wetlands, availability of food items at the Gorge, water quality and quantity;
- Conservation requirements of the KST across its known range in Tanzania
- Actions to be taken to ensure long-term viability of the KST in Tanzania
- ✤ Institutional arrangements to implement actions included in the recovery plan
- Budgetary and other inputs necessary for the attainments of the recovery plan's objectives

The government of Tanzania, the World Bank, and AZA institutions are working closely to ensure the survival of the KST in the wild. The greatest threat to the survival of the KST is unsuitable habitat resulting from irreversible habitat alteration and introduction of chytrid fungus. The primary goal of this workshop will be to devise a Recovery Plan for this species via collaborative effort and sharing current knowledge of husbandry techniques, bio-security, reintroduction science, and population genetics. The ultimate goals will be to prioritize objectives for continued captive propagation, to study and understand the probability of future reintroductions, and to devise a realistic timeline and budget for meeting these goals.


LITERATURE CITED:

- 1. Channing, A., K. S. Finlow-Bates, S. E. Haarklau, P. G. Hawkes, 2006. *The biology and recent history of the Kihansi spray toad Nectophrynoides asperginis* in Tanzania. Journal of East African Natural History. 95:117–138.
- 2. Krajick, K. 2006. The lost world of the Kihansi toad. Science. 311:1230–1232.
- 3. Lee, S., K. Zippel, L. Ramos, and J. Searle. 2006. *Captive breeding programme for the Kihansi spray toad at the Wildlife Conservation Society, Bronx, New York*. International Zoo Yearbook. 40:241–253,
- 4. Poynton, J. C., K. M. Howell, B. T. Clarke, and J. C. Lovett. 1998. A critically endangered new species of Nectophrynoides (Anura: Bufonidae) from the Kihansi Gorge, Udzungwa Mountains, Tanzania. African Journal of Herpetology 47:59–67.

Kihansi Spray Toad PHVA

Bagamoyo, Tanzania 14-17 May 2007

Final Report



Section 4 Working Group Report: Cause of Decline

Cause of Decline Working Group

Abbreviations / acronyms

Bd	=	Batrachochytrium dendrobatidis
UDSM	=	University of Dar es Salaam
TANESCO	=	Tanzania Electric Supply Company
RBWO	=	Rufiji Basin Water Office
WB	=	World Bank

Group Members:

Peter Hawkes, Gerry Marantelli, Devolent Mtui, Bill Newmark, Allan Pessier, Daniel Shilla, Ché Weldon

Introduction:

The cause of the 2003 KST decline is currently unknown: there are three prominent hypotheses, but other unknown factors need to be considered. The main possibilities proposed are that 1) release of toxic substances during flushing of the dam resulted in the decline, 2) that an outbreak of chytridiomycosis, caused either (a) by endemic infection exacerbated by cofactors, possibly including toxins, or (b) by a locally exotic pathogen recently introduced to a naïve KST population. In addition factors such as habitat alteration and human impacts causing or contributing to the decline have been proposed as alternative hypotheses, but have been excluded by inspection of the evidence provided in the timeline constructed during the course of the PHVA workshop.

Problem Statements:

1. A complete timeline does not exist: a complete and accurate timeline is essential to understanding potential contribution of different factors to the Kihansi Spray Toad population decline in mid-2003.

Solution: 1. Construct as complete a timeline as possible Minimum goal: record in correct sequence all significant events/data available at PHVA.
Maximum goal: record in correct sequence all significant events/data.
Action step 1: Compilation of timeline Responsibility: Bill Newmark Resources needed: documents and data Timeline: Start - 14-05-2007, End - initial 15-05-2007, final 15-08-2007 Obstacles: data may not be made available in time.
Collaborators: Peter Hawkes, Kim Howell, John Gerstle, Devolent Mtui, Bill Newmark, Ché Weldon, Gerry Marantelli, Allan Pessier, Daniel Shilla, NEMC/LKEMP, NORPLAN, WB, TANESCO.
Measurable outcomes: all available information is incorporated into a concise but comprehensive timeline. 2. The relative importance of toxic substances and chytrid in decline of KST is not known. The toxicity to the KST of the compounds potentially accumulating in the dam sediments and the dispersal of these toxins under different flow regimes is unknown. There is conflicting anecdotal evidence regarding impacts on insects. The pattern of chytrid-associated decline of the KST does not fit the global pattern. Investigation for other infectious diseases has not been carried out.

Solution 1: Evaluate likelihood of toxic substances in sediments causing the decline.

Action step 1: Check for sediment flushing high flow releases prior to June 2003. **Responsibility**: Bill Newmark

Resources needed: Data and records from TANESCO & RBWO

Timeline: Start - June 2007, End - August 2007

Obstacles: data may not be made available in time.

Collaborators: TANESCO, Rafik Hirji (WB), RBWO

- **Measurable outcomes**: Re-evaluation of the timeline and influence on Action step 2.
- Action step 2: Test sediment in dam for toxins and heavy metals; replicate high flow release and monitor chemicals released in spray/deposited in wetlands; possibly monitor insects, check literature and possibly test on frogs.

Responsibility: Bill Newmark, Peter Hawkes

Resources needed: Expertise, funding, field equipment, laboratory testing

Timeline: Start - November 2007, End - June 2008

Obstacles: Difficulties in organising high-flow releases.

- **Collaborators**: NEMC/LKEMP, TANESCO, RBWO, UDSM, Sokoine University of Agriculture/Tanzania Pesticides Research Institute (Tanzania), CSIR /ARC (South Africa)
- **Measurable outcomes**: Sediment analysis and experimental release will indicate whether or not toxic substances could have been responsible for the decline.

Action step 3: Create a database of available tissues from 2003 and earlier KST specimens and other species.

Responsibility: Peter Hawkes (Africa) Dee (USA)

Resources needed: N/A

Timeline: Start - June 2007, End - September 2007

Obstacles: Collectors may be slow in providing information.

Collaborators: UDSM (Kim Howell), Alan Channing, Ché Weldon.

- **Measurable outcomes**: Database that assists in locating material for Solution 1, Action Step 4, Solution 2, Action Step 1 and captive breeding/reintroduction programs.
- Action step 4: Conduct pathologic examination of available tissues from 2003 and earlier specimens (pesticides, heavy metals and check for lesions consistent with exposure).

Responsibility: Alan Pessier

Resources needed: Funding

Timeline: Start - November 2007, End - April 2008

- **Obstacles**: Specimens may not be suitable depending on fixative and postmortem degradation. Obtaining permits may be complex and timeconsuming.
- **Collaborators**: UDSM (Kim Howell), Wildlife Division (CITES) Alan Channing, Ché Weldon, Peter Hawkes.
- **Measurable outcomes**: An indication of whether any toxic substances were involved in the decline.

Solution 2: Evaluate likelihood of amphibian chytrid causing the decline.

Action step 1: demonstrate whether or not chytrid was previously in the area - historic preserved material surveys.

Responsibility: Ché Weldon

Resources needed: Funding, expertise

Timeline: Start - November 2007, End - December 2008

Obstacles: Obtaining permits may be complex and time-consuming, some specimens may not be suitable depending on fixative used.

Collaborators: Wildlife Division (CITES), UDSM (Kim Howell), Alan

Channing, Ché Weldon, Peter Hawkes, British Natural History Museum,

Natural History Museum of Belgium, Natural History Museum (Paris)

Measurable outcomes: An indication of the history of chytrid fungus in Africa.

Action step 2: captive experiment with e.g. high spray and low spray to watch development of disease.

Responsibility: Toledo/Bronx Zoos

Resources needed: Surplus KST, funding, Bd strain

Timeline: Start - dependant on availability of experimental subjects, End - dependant on availability of experimental subjects

Obstacles: Excess KST may not be available for several years

Collaborators: Ché Weldon

Measurable outcomes: Determination of influence of spray on transmission/autoinfection rates.

Action step 3: evaluate whether changes in spray and spray flow, population density or other environmental factors could have lead to increased autoinfection and hence the 2003 decline.

Responsibility: N/A Resources needed: N/A Timeline: N/A Obstacles: N/A Collaborators: N/A Measurable outcomes: N/A

Note: Historic density changes and differing histories of spray/sprinkler irrigation in various wetlands, all of which experienced a similar decline in KST, largely preclude this possibility, which was thus removed from consideration

Action step 4: evaluate possibility that a different chytrid strain arrived to which KST are less resistant

Responsibility: N/A Resources needed: N/A Timeline: N/A Obstacles: can't be tested with present molecular information & material Collaborators: N/A Measurable outcomes: N/A

Note: Cannot presently be tested, but if suitable genetic markers are identified the techniques are available to carry out this research.

3. Recurrence is possible even if factors responsible for the decline are identified, the same factor could recur and lead to a catastrophic decline in a reintroduced population.

Solution 1: Plans for reintroduction must include alternatives to take into account the possibility that the Kihansi gorge wetlands may never be suitable for KST due to unmanageable continuing or recurring threats.

Action step 1: Inform other working groups of need to take into account different outcomes of cause of decline research.

Responsibility: Cause of Decline working group

Resources needed: None

Timeline: Done

Obstacles: None

Collaborators: N/A

Measurable outcomes: PHVA report includes alternative approaches to captive breeding / reintroduction that accommodate the possible outcomes of research into Problem statement 2.

Solution 2: If chytrid proves to be a permanent problem, produce resistant KST or select alternative (conservation introduction) site - *captive breeding / reintroduction group's* responsibility.

Solution: 3: If toxins in sediments prove to be a permanent problem, manage sediment release by regular or continuous low-level discharge to prevent build-up and the need for large-scale release

Action step 1: Design flow regime and / or modifications to bypass flow intake that will prevent substantial sediment buildup.

Responsibility: TANESCO

Resources needed: Expertise, funding

Timeline: Start: unknown, End: unknown

Obstacles: Unsure of technical feasibility

Collaborators: RBWO, NORPLAN

Measurable outcomes: System designed and implemented that prevents silt from building up to excessive levels.

4. Potential for emerging threats, including stochastic events, is unknown.

No solution...such threats remain unknown. All we can do is to acknowledge the possibility of future catastrophes resulting from presently unpredictable causes.

Chytrid Locally Endemic

Arguments For	Arguments Against	Possible Explanations	Method to Validate Explanations	Priority
Out of Africa Hypothesis	KST seems too susceptible for a species adapted to exposure to chytrid	another factor has modified the frogs resistance	demonstrate chytrid was previously in the area - historic preserved material surveys.	1
		different strain arrived to which KST less resistant	can't be tested with present technology & material	
		changes in spray and spray flow leading to increased autoinfection	captive experiment high spray and low spray to watch development of disease.	
		changes in population density leading to increased transmission	likely historic density changes largely preclude this	
		other changes leading to either increased autoinfection or transmission	we don't know what they would be.	
something else caused the decline		refer to other suggestions in this table.		

Toxic agent introduced					
decline followed		rapid loss due to	test sediment and replicate high flow		
water/sediment		exposure (e.g.	release and monitor chemicals		
release		insecticides in mist)	released in spray - check literature		
			and possibly test on frogs		
		slow loss after	test sediment and replicate high flow		
		assimilation (e.g. heavy	release and monitor chemicals		
		metals through food)	released in spray		
			pathologic examination of remaining		
			tissues from 2003 specimens (heavy		
			metals or lesions consistent with		
			exposure)		
	frogs declined in all areas -		Check for sediment flushing high		
	probably variable		flow releases prior to June 2003.		
	spray/exposure is more				
	reasonable to suggest				

Chytrid Locally Exotic							
A		Descible Freedom 4tons	Malada Xalida Frantsa Alama	Deritarritar			
Arguments For	Arguments Against	Possible Explanations	Method to Validate Explanations	Priority			
apparent susceptibility of the species	does not support the strongly supported "out of Africa" hypothesis	chytrid has been more isolated in Africa than we previously thought	survey historic preserved materials in Africa - especially very old materials - to establish former distribution.	1			
		chytrid is not as old as we thought	Very difficult to test				
		chytrid is not from Africa	don't waste your time testing - its not possible				

Timeline

DATE	Event		
Dec-96	KST Discovery		
Oct-97	0/1 chytrid positive		
Oct-98	Population estimate = 21000 USW 21		
Oct-99	0/17 chytrid positive		
Dec-99	Water abstraction started		
Jan-00	Dam commissioned		
May-00	2nd & 3rd turbines commissioned		
May-00	0/1 chytrid positive		
Jun-00	Mid-gorge sprinkler installed		
Jul-00	Population estimate = 10 850 USW	10850	
Sep-00	Lower Spray Wetland sprinkler installed		
	Population estimate 12 193 (combined		
	wetlands) 88.9% USW, 6.3% LSW, 3.9%		
Oct-00	MFSW, 0.8% MSW, 0.1% MGSW	12193	
	0/5 chytrid positive		
	98% reduction in areas receiving spray		
Nov-00	0/1 chytrid positive		
Dec-00	499 KST collected for captive breeding		
	0/54 chytrid positive		
Feb-01	0/2 chytrid positive		
Mar-01	Upper Spray Wetland sprinkler installed		
May-01	Population estimate = 1 258 USW?	1258	
Jun-01	High Flow tests		
Jul-01	Insect & Vegetaion sampling		
Aug-01	High Flow tests		
	0/1 chytrid positive		
Oct-01	0/1 chytrid positive		
Dec-01	Upper Spray Wetland hollow jets installed		
Sep-02	High Flow tests		

0/3 chytrid positive Jun-03 Density estimate = 17 745 USW

Some dead frogs noted & collected -High Flow tests **12 & 16** cumecs need to locate 1/2 chytrid positive Decline noticed by 11 June 2003, major decline by end June Jul-03 2/3 chytrid positive 3 KST 18 KST (9/hr) + 4 Main 124 KST (**31**/hr) USW dead midgorge falls 31 37833 1 Aug-03 2/2 chytrid positive (1 x PCR) 18 37864 32 5 KST (2.5/hr) 442 KST (18/hr) USW midgorge 9.6 37894 62 4 KST (4/hr) Sep-03 77KST (**9.6**/hr) USW 5 37925 midgorge 93 Oct-03 11KST (5/hr) USW 3.2 37955 123 1/32 various frogs chytrid positive (Kihansi Nov-03 37986 154 gorge) 2 3/11 various frogs chytrid positive (Udagaje 2.5 38017 gorge) 185 16 KST (**3.2**/hr) USW 2 38045 213 Dec-03 4 KST (2/hr) USW 1.3 38077 245 Jan-04 38 KST (2.5/hr) USW 0 38107 275 Feb-04 2 KST (2/hr) USW Mar-04 2 KST (1.3/hr) USW 0 KST - IREM method 0

17745

Apr-04 0 KST USW May-04 0 KST (0/hr) USW (4.5 hours) May-05 0 KST (0/hr) USW (7 hours) 1 KST observed in USW (ph incidental) pesticides detected in sediment Nov-05 Bypass increased 1.2/1.3 to 1.4/1.9 0 KST (0/hr) USW (28 hours USW, 12 Dec-05 midgorge, 16 LSW) IREM method 4/21 various frogs chytrid positive (Kihansi Apr-06 gorge) 2/7 various frogs chytrid positive (Udagaje gorge) 0 KST (0/hr) USW (24 hours USW, 4 midgorge, 6 LSW) IREM method May-06 1 KST observed in USW (il & pk incidental) 0 KST (0/hr) USW (11 hours USW, 4 May-06 midgorge, 6 LSW) Sep-06 Backup sprinkler systems installed Dec-06 0 KST - IREM method 0 KST (0/hr) USW (36 hours USW, 4.5 Apr-07 midgorge, 6 LSW) Bronx chytrid outbreak 49/49 dead

Unknown Decommissioning / rehabilitation

0

0

Kihansi Spray Toad PHVA

Bagamoyo, Tanzania 14-17 May 2007

Final Report



Section 5 Working Group Report: Habitat Issues

Habitat Issues Working Group

Group Members

Madaraka Amani, Alan Channing, Kim Howell, John Chikomo, Gita Kasthala, Yob M. Kiungo, Lilian Lukambuzi, Maynard Lugenja, Alphaxed, Magoma Edward, Msyani, Henry Ndangalasi, Wilkirk Ngalasoni, Vida Ngomuo, Sylvester Sengerema, E.K. Shishira

Problem Statements

1. Diversion of water has changed the habitat

Solution: Increase the bypass flow to 7 cu mecs. NOT USED, OUTSIDE THE FILTER, SEE PLENARY DISCUSSION Action step 1: Increase the area receiving flow from the sprinklers in a gradient **Responsibility** LKEMP (Sarunday) Resources Needed Water, sprinkler system, technicians, supervisor Timeline begin May 2008, see measurable outcomes by May 2009 **Obstacles** Institutional arrangementsManagement under different institutions) availability of sprinklers; expertise on installation in a gradient; difficulty of access of site within the gorge Collaborators Ministry of Natural Resources & Tourism (Wildlife Division); TANESCO; Min. of Water Measurable Outcomes Increased area receiving flow from the sprinklers in a gradient as pre dam. Action Step 2 Improve the management of the upper catchment to increase flow of water to Kihansi River Responsibility Kilolo, Mufindi District Executive Directors (DED) (Kirungo and Magoma) **Resources Needed** Training programme for community on soil and water conservation; tree seeds for enrichment planting; wildlings; polythene tubes for seedlings, working gear Timeline begin: May 2007, measurable outcomes seen by 2012. Obstacles Availability of seeds and wildlings; unwillingness of community to participate; traditional practice of cultivation along the river (vinyugu*) **Collaborators** Eastern Arc Mountain Conservation Endowment Fund (EAMCEF), LKEMP, Participatory Forestry Management (PFM), Catchment Forestry, Communities around the gorge Measurable Outcomes Improved catchment, number and areas of trees planted and that traditional riverine agriculture is reduced.

2. Ecology of the ecosystem is not sufficiently understood

Action Step 1: Long term studies: Hydrology including spray, Botany, Zoology, Land Use, Soil, Impact of community resource use on the gorge, Water quality and conservation introduction conditions
Responsibility NEMC (Lilian Lukambuzi)
Resources Needed Expertise, funding and equipment
Timeline Begin: (due to need to budget from govt for next financial year, 2008-2009): begin Oct 2008, measurable outcomes in form of report Oct 2009.
Obstacles Availability of experts and timing
Collaborators UDSM, Mweka Wildlife College, Rufiji Basin Water Office, Local Communities
Measurable Outcomes Study Reports, Publications, information from studies is made available to impact on management of the gorge

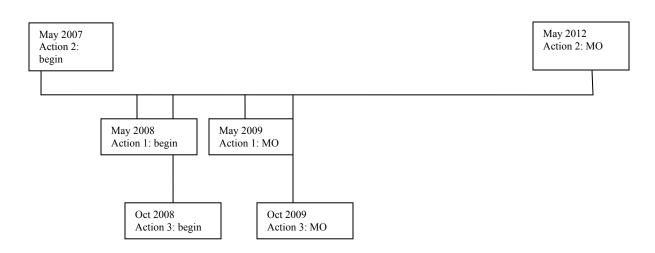
3. Drying of the habitat has allowed predators access

Action Steps are the same as for Action step 1 Problem Statement Number 1

4. Insufficient knowledge for conservation introduction.

Action Step: Initiate studies that would establish suitable conditions for the conservation of KST (these may involve captive studies) covered in Action Plan 3.

Timeline



Kihansi Spray Toad PHVA

Bagamoyo, Tanzania 14-17 May 2007

Final Report



Section 6 Working Group Report: Project Management, Organization, & Resource Conflicts

Project Management/Organization/Resource Conflicts

Group Members

Ladisy Chengula, John Gerstle, Japhet J Kashaigili, George Kazimoto, Jane Kibbassa, Anna Maembe, Mganga C. W. Majula, Hamdun R Mansur, Said `Mbwana, Eng. E. Mkini,Cathbert Nahonyo

Issues Identification

- 1.Investment
- 2.Land Use plan
- 3.Water resources management
- 4.Management (Project)

Problem Statements

1. Land use practices are inappropriate in catchment.

- Action Step: Make the Landscape Wide Conservation Plan (LWCP) operational, raise awareness and sensitization about the LWCP plan, scale up community grant schemes to cover the entire catchment area, and prepare action plans for other components of LWCP **Responsibility** National Environment Management Council (NEMC), Prime Minister Office Regional Administration Local Government (PMO - RALG), Rufiji Basin Water Office (RBWO) and Ministry of Agriculture. **Resources Needed** Funds **Timeline** within one year - Starting 1st July Obstacles budgetary limitations and political will/unwillingness **Collaborators** Eastern Arc Mountain Conservation Endowment Fund (EAMCEF), Rufiji Basin Water Office (RBWO), University of Dar es Salaam (UDSM), Tanzania Wildlife Research Institute (TAWIRI), Tanzania Forest Research Institute (TAFORI), Environmental NGO Measurable Outcomes change of altitude and reduction in number of fields close to streams, improved income, existing of action plan (implementable), reduce
- Solution 2: Collaborate with on going Eastern Arc Mountains Conservation Project, and other initiatives

siltation, pollution in the catchment.

Action Step: Memorandum of Understanding in place for the institutions involved.
 Responsibility PMO – RALG (District)
 Resources Needed Funding
 Timeline Within 6 months – Starting 1st July
 Obstacles Reluctance of some institutions to cooperate
 Collaborators (EAMCEF), Local Communities
 Measurable outcomes MoU in place and operational, Joint plans and evaluation

2. Lack of land use management plan in catchment

Solution 1: We need to have a land use plan in place -1

Action Step 1: Prepare and implement participatory land use plan Responsibility District Councils, Village Government Resources Needed Funding Timeline 1.5 Years
Obstacles Budget Limitation, Resistance from communities Collaborators Ministry of Land, Housing Land and Human Resources, RBWO, Director of Environment (DoE) – Vice President Office (VPO)
Measurable Outcomes Reduced Land use conflicts, existence of implementable land use plans

3. Destructive deforestation in catchment

Solution 1: Deforestation and enrichment planting programmes
Action Step 1: Embank on serious tree planting
Responsibility District Councils, Village Government, and Private sector
Resources Needed Funding
Timeline One year
Obstacles Delayed funding
Collaborators NGOs, National Tree Seed Agency, SUA, TAFORI, Forest and Beekeeping
Measurable outcomes Improved vegetative cover, improved supply of timber, fuel wood, improved microclimate, improved income

Solution 2: To enforce laws and regulations
Action Step 1: strengthen law enforcement
Responsibility Forest, beekeeping, local government, village government
Resources Needed Funding, transport, committed personnel
Timeline One year
Obstacles human capacity, delayed funding
Collaborator NEMC, NGOs
Measurable outcome Reduction in forest related offences, improve forest cover, improve revenue collection

Solution 3: Promote alternative sources of income

Action Step 1 :Identify and promote alternative income generating activities
 Responsibility Local District Council
 Resources Needed Funds Micro Project Experts
 Timeline 1 year
 Obstacles Lack of experts in micro project, reluctance of communities to comply, market
 Collaborator NGOs, UDSM, SUA and Tanzania Social Action Fund (TASAF), Savings and Credit Cooperative Society (SACCOS)

Measurable outcomes Diversified income generating activities, increase in income, improved people livelihood (housing, bicycles, radios etc)

4. Degradation of environment in Kihansi Gorge

Solution 1: Monitoring and controlling human activities in the gorge
Action Steps: Enforce existing entry regulation, and upgrade the Kihansi gorge to high conservation status like nature reserve
Responsibility TANESCO, NEMC, Forestry and Beekeeping Division
Resources Needed Funding
Timeline 1 Year
Obstacles None
Collaborator Wildlife Division, Ministry of Land and District Councils
Measurable outcomes Reduce illegal activities in the gorge, improve vegetation cover

Solution 2 Intensify monitoring of environmental flow Action Step: Continue monitoring environmental flow Responsibility RBWO, TANESCO Resources Needed Funding Timeline Immediately Obstacles Nil Collaborator NEMC Measurable outcome Increase Water Flow in the gorge

5. Inappropriate agriculture activities

Solution 1: Enforce Environmental Management Act (EMA) on river bank cultivation Action Step Strengthen law enforcement unit Responsibility District Councils, Village Level Resources Needed Funding Timeline 1 Year to initiation Obstacles Lack of awareness of existence of EMA Collaborators NEMC, DoE VPO Measurable Outcomes less cultivation along river bank, reduction of siltation
Solution 2: Control and monitor the use of agrochemicals Action Steps: Conduct Inventory of agrochemicals used in the area, training people in use and handling of agrochemicals
Responsibility District Councils, Ministry of Agriculture Resources Needed Funding Timeline 1 YearObstacles Inadequate trained personnel, dealers and farmers reluctance to provide information on agrochemicals

Collaborators Chemical traders, Villagers

Measurable outcomes Reduce water pollution, reduce number of accidents associated with agrochemicals

Solution 3: Improve agriculture extension services in the areas
Action Step Strengthen agriculture extension services
Responsibility District Council, Ministry of Agriculture
Resources Needed Funding, Transport
Timeline 1 Year
Obstacles Delayed funding
Collaborators Village Government
Measurable outcomes Improved agricultural practices, improved productivity

Solution 4: Improve water and soil conservation practices

Action Step Intensify soil and water conservation practices in the area Responsibility District Councils, Ministry of Agriculture, Village Government Resources Needed Funding

Timeline 6 Months

Obstacles Delayed funding, resistance by some farmers to adopt soil and water conservation techniques

Collaborators NGOs, Sokoine University of Agriculture, UDSM

Measurable outcomes Increase infiltration, reduce Sediment Load, improved water quality, improved water conservation

Solution 5: Encourage organic farming in the areas

- Action Steps: Initiate organic farming demonstration plots, and create awareness on importance of organic farming
- **Responsibility** Ministry of Agriculture, District Council
- **Resources Needed** Trained Personnel, Fund

Timeline 1 Year

Obstacles Resistance of farmers in adopting new techniques

Collaborators Villagers, NGOs, SUA, Private Sector

Measurable outcomes Reduction of toxin in soil and water, improved price on products

Water Resources Problem Statements

1. Lack of inventories of water users abstractions

Solution 1: Update water user register
 Action Step Conducting inventory of water user and abstractions
 Responsibility RBWO
 Timeline 1 year
 Obstacles Delaying funding, Poor cooperation from water user
 Collaborator District Council, Villages, Private Sector, TANESCO
 Measurable outcomes Reduction of illegal water users, increased water flow

2. Insufficient environmental flow

Solution 1: enforcement water right and monitor the release from the dam Action Step Refers 1.4.2 Intensify the monitoring of Environmental Flow

3. Lack of watershed management plan

Solution 1: Will be covered under Land use plan Action Steps Will be covered under Land use plan, limited water quality information and monitoring

Solution 2: Develop systematic water quality monitoring program
 Action Step Conduct water quality monitoring
 Responsibility RBWO, UDSM
 Time line 1 Year
 Obstacles Inadequate funding
 Collaborator District Council and Village Government
 Measurable outcomes Adequate information on water quality used for management

4. Insufficient information on impact of climate change on water quality and quantity

Solution 1: Establish / Rehabilitate meteorological network in the gorge and catchment Action Step Install new meteorological station Responsibility RBWO, TANESCO, NEMC/LKEMP Resources needed Funding Time line 1 year Obstacles Insufficient funding Collaborators UDSM, Tanzania Meteorological Agency Measurable outcomes Increased numbers of functioning station

Solution 2: Analyze the available meteorological data to ascertain whether there has been a significant climate change in the catchment

Action Steps Continue with the ongoing activities, repair defective meteorological equipments
Responsibility RBWO, TANESCO, NEMC/LKEMP
Resources needed Fund
Time line Ongoing
Obstacles Insufficient funding
Collaborators UDSM, TMA,
Measurable outcomes Continuation of meteorological records, increased number of functioning stations

Solution 3 Introduce additional meteorological facility to cater for atmospheric deposition monitoring (Atmospheric deposition network)

Action Step Acquire and install atmospheric deposition network facility Responsibility RBWO, TANESCO, NEMC/LKEMP Resources needed Funding Time line 1 year Obstacles Insufficient fund Collaborator UDSM, TMA, Measurable outcomes Atmospheric deposition data will be made available, collection of meteorological data

Investment Problem Statements

1. Insufficient sectoral coordination for investment plan

Solution 1 To have institutional framework in place to clear investments
 Action Step Put in place a functional framework to clear investment
 Responsibility NEMC, District Council, Private Sector
 Resources needed Funding
 Time line 1 year
 Obstacles Political unwillingness
 Collaborator Villagers, Tanzania Investment Centre (TIC), Relevant Ministries
 Measurable outcomes Increased number of project approved through established framework

2. Insufficient of local communities involvement in investment plans

Solution 1: Ensure active participation of local communities in investment planning and implementation

Action Step Capacity building of communities to be able to participate in investment planning and implementation
 Responsibility NEMC, District Councils, Private Sector
 Resources needed Funding
 Time line 1 year

Obstacles Inadequate expertise in community participation in investment, inadequate funding Collaborators Villages, NGOs Measurable outcomes Increase number of community based investment

3. Insufficient consideration of environmental issues in investment

Solution 1 Enforcement of EMA (EIA / Monitoring)
Action Step Strengthen law enforcement units
Responsibility VPO and NEMC
Resources needed Funding, expertise
Time line 1 year
Obstacles Expertise, inadequate funding
Collaborators Districts Councils, Villages, NGOs, TIC,
Measurable outcomes Percentage of projects going through EIA process increased, defaulters of EMA will be minimized

Solution 2: Capacity building for local authorities
Action Step Train local authority personnel in EIA and Monitoring
Responsibility VPO, NEMC
Resources needed Funding, experts
Time line 1 year
Obstacles Sufficient expertise, inadequate funding
Collaborators Districts Councils, UDSM, SUA
Measurable outcomes Increased number of local authority personnel capable handling EIA and Monitoring

Management Problem Statements

1. Inadequate coordination among implementing agencies

Solution 1 Have multi-sectoral implementing team
Action Step Create a functional multisectoral project implementing team
Responsibility VPO, NEMC
Resources needed Funding, experts
Time line 3 months
Obstacles NIL
Collaborators Districts Councils, UDSM, SUA, TANESCO, RBWO and relevant Ministries
Measurable outcomes Number of project activities implemented on time increased

2. Inappropriate project formulation

Solution 1: Adopt participatory project formulation approach
 Action Step Involve all the necessary stakeholders in project formulation
 Responsibility Investors, NEMC, TIC
 Resources needed Funding, experts
 Time line 3 Months
 Obstacles Insufficient expertise, inadequate funding
 Collaborators Districts Councils, Villages
 Measurable outcomes Reduced number of conflicts in investment

Kihansi Spray Toad PHVA

Bagamoyo, Tanzania 14-17 May 2007

Final Report



Section 7 Captivity, Disease, & Reintroduction Working Group Report

Kihansi Spray Toad PHVA: Captivity, Disease, and Reintroduction Working Group (a.k.a., Group "Chura")

Group Members

Benjamin Andulege, Alyssa Borek (AB), Timothy Herman (TH), D McAloose (DM), Charles Msuya, Chrispine Njau, Jennifer Pramuk (JP), Wynona Shellabarger (WS), Pripal Soorae, and Kevin Zippel.

Captivity Problem Statements

1. We do not know if we have a viable, healthy, increasing, and biosecure, captive KST population,

I. The captive KST populations have been housed in cosmopolitan collections in zoos in the US for seven years. Several issues regarding the health, genetics, and potential disease may affect long term survivability of this species.

Solution 1: Develop a biosecure, captive KST population:

Action Step 1a: Prevent transmission of disease from US to TZ

(Tanzanian representatives: "some risk is acceptable").

- Improve current biosecurity (i.e., quarantine conditions) of current propagation rooms.
- Transfer clean animals to a high secure facility.
- Transfer to similar, highly biosecure facility in Tanzania.
- Conduct tests with sentinel animals.
- Transfer to breeding facility to generate animals for release.

Responsible: R.A. Odum, J. Pramuk.

Time frame: Ongoing

Obstacles: Funding

Collaborators:

Measurable outcomes: Reduction of pathogens and increase captive KST population.

Solution 2: Put no limit on carrying capacity (tied with number 3, below).

Action Step 2a: Increase propagation space at Toledo, Bronx (to house 2000?) [plan for surplus-discuss in plenary *Hawkes-provide for toxicology* and other studies, Pessier, for cell lines, experimental AI, experimental caesarian].

Responsible: RAO, JP. **Time frame:** Finish by Aug 2007. **Obstacles:** Lack of space and funding. **Solution 3:** To maximally increase captive KST populations (to review and optimize husbandry practices) – A maximally increasing KST population (abiotic, nutrition, biosecurity, management) [what are limits before toads are sent back?].

Action Step 3a: Finish KST Husbandry Manual.

Responsible: A. Borek, T. Herman.

Time frame: Finish by Aug 2007.

Obstacles: None.

Action step 3b: Quantified experimental tracking of changes in variables. Responsible: AB, TH. Time frame: Continuous

Time frame: Continuous.

Solution 4: A captive population managed to minimize loss of genetic diversity (e.g., continue to outbreed as much as possible; cross distantly related colonies). Action Step 4a: Plan for exchange of animals between zoos and

investigate cryopreservation of sperm—low priority.

Responsible: RAO, JP. **Time frame:** Ongoing **Obstacles:** Funding **Collaborators:** Andy Kouba

Health Problem Statements

1. Incomplete understanding of factors that impact *ex-situ* KST health and survival.

Solution 1: Develop a biosecure population (defined as a population managed to minimize the presence of infectious disease.) We all agree that the goal of disease free animals is unachievable. This process aims to decrease the presence and/or transmission of infectious disease.

Action Step 1 Development of quarantine protocols: See Quarantine Standards (particularly Quarantine situation 1) from CBSG/WAZA Amphibian Ex-Situ Conservation Planning Workshop Final Report. IUCN/SSC Conservation Breeding Specialist Group, Apple Valley, MN 55124, USA. Pg 33–35. Time frame, etc.: quarantine protocols already exist.

Action Step 2 Identification and/or development of test methods to screen for pathogens
Responsible A. Pessier
Time frame 9/07
Funding World Bank, Tanzanian Government, NGOs, other granting organizations, host-zoos, some contribution from non-zoo based organizations will be necessary.
Responsible: JP, RAO.
Obstacles: Funds need to be identified.

Action Step 3: Monitor and treat infectious disease as it occurs in the population.

a) Necropsy protocol tailored to specific needs of species, including list of samples for diagnostic tests.

Responsible: All facilities housing captive animals.

Time frame: Present and ongoing.

Collaborators: A. Pessier.

Obstacles: Availability of screening tests for known and novel pathogens, lack of funding for tests, test development and treatment. Lack of available or ineffective disease treatment(s).

Action Step 4: serial passage of animals to decrease disease transmission. Method (still in development):

- Select animals with history of least disease occurrence.
- Remove to new enclosure.
- Remove newborn toadlets to new enclosure.
- Repeat process with each successive generation.
- Test and treat all identified and treatable disease.

Responsible: all captive facilities: Initially Toledo Zoo (WS, RAO, TH) and Bronx Zoo (JP, AB, DM) then to include Tanzanian facilities.

Time frame: present and ongoing.

Obstacles: goal of disease free animals is unachievable but process minimizes presence. Need to establish guidelines for "clean environment" to minimize exposure to infectious disease.

Action Step 5: Caesarian-derived animals. To reduce disease transfer between female toads and their offspring, we can develop caesarian techniques on animals earmarked for reintroduction.

- Monitor gravid females and estimate, as closely as possible, oviductal development of eggs, tadpoles and toadlets.
- Perform caesarian delivery of toadlets as close to time of parturition as possible,
- Remove toadlets and rear in new "clean" enclosure.
- Repeat process with each successive generation.
- Test and treat all identified and treatable disease.

Responsible: all captive facilities (see above).

Time frame: beginning 8/2007; no identified endpoint.

Obstacles: goal of disease free animals is unachievable but process minimizes presence, need to establish guidelines for "clean" environment" to minimize exposure to infectious disease. Process has never been attempted in amphibians and feasibility of procedure unknown. Will require sacrifice of gravid female toad (removing her from the reproductive pool). May not be possible due to lack of support (e.g. ethical, social, political, practical, other reasons) for procedure from zoos, governments, etc. Lack of funding for staff training and development of techniques.

Action Step 6: Semen collection and freezing (banking) for potential future artificial insemination.

Responsible: WS, DM.

Time frame: To be determined.

Obstacles: No known amphibian procedures exist. Lack of funding for development of techniques and staff training. Also, may not be possible due to lack of support (e.g. ethical, social, political, practical, other reasons) for procedure from zoos, governments.

Action Step 7: Upon return of KST to Kihansi, preparing toads for pre-release into native environment:

- Recommend introduction of native amphibian species as sentinel animals to test groups of captive KST in order to assess possible disease transmission and significance of disease presence in all species (KST to other native species and other native species to KST).
- Results will be used to determine feasibility of KST release into Kihansi gorge.
- Specific plans will need to be developed including diagnostic tests performed upon animal death/s and before animal release into Gorge.

Responsible: zoos, LKEMP, Tanzanian Ministry of Livestock, others as yet to be determined.

Time frame: To be determined.

Measurable outcomes: Animal death; disease presence based on test results.

Action Step 8: A comprehensive disease survey of *in-situ* and *ex-situ* amphibian populations according to time-line of KST events including a retrospective investigation of KST and other amphibian populations in the Kihansi and other local gorges.

• Catalog existing samples (e.g. animal, environmental) housed in Tanzanian organizations and North American facilities.

Responsible: PH (African). DM, WS (North American). **Timeline:** (For N. American samples): 7/07.

Action Step 9: Create a prioritized list of diagnostic tests to be performed on available animal samples.

a) Necropsy Examination: Gross, histological.

- b) Infectious Disease testing:
 - *Batrachochytrium dendrobatidis:* Development of real time (TaqMan) PCR.
 - Parasites.
 - Ranavirus (Conventional PCR).
 - Rickettsia.
 - Intravascular ciliated protozoa.

c) Develop list of pre-shipment tests (pre-Tanzania return or between zoos) to screen for infectious disease.

Responsible: A. Pessier, DM, WS.

Time frame: ongoing.

d) Cell line banking (potentially).

Responsible: CRES (A. Pessier).

Obstacle: will need approval for procedure from Tanzanian Government official/s responsible for KST/LKMEP programs.

Action Step 10: Improve and expand disease diagnostics and treatment options.

- Diagnostics.
- Retrospective review and disease summary of all captive animal necropsy reports.

Responsible: DM, WS.

Time frame: 9/07.

• Compile lists of disease-related treatments and preventative medicine programs.

Responsible: WS.

Time frame: 9/07.

Action Step 11: Continue ongoing and develop new diagnostics for identified KST pathogens.

a) Intravascular ciliated protozoa. Characterization is ongoing.

Responsible: DM to check w/NW ZooPath.

- Treatment regime established and being refined.
- Responsible: WS.
- b) Rickettsia.
 - Ongoing investigation at Toledo Zoo to speciate organism and determine significance.

Responsible: WS.

- Explore method of treatment.
- Responsible: WS.
- c) Fungal pathogen Batrachochytrium dendrobatidis
 - Ongoing investigation at WCS/Bronx Zoo.
 - **Responsible:** AP, DM.

Time frame: ongoing, endpoint unclear.

d) Treatment with antifungals (Need to create standardized protocol). **Responsible:** WS.

Action Step 12: Parasites: Ongoing fecal examination and histology at Toledo and Bronx Zoos for identification in living and dead animals.

• Consultation with specialist parasitologist as appropriate samples become available.

Responsible: DM.

 Continued attempts to achieve positive organism identification in recent cases (genus, species) as samples are available.
 Responsible: DM, WS, AB, TH.

• Treatments are on going as needed using star

- Treatments are on going as needed using standard protocols.
- Create standardized treatment protocol.

Responsible: WS.

Obstacle: lack of funding.

Time frame: Ongoing.

Action Step 13: Improve networking between US institutions and between US and Tanzanian institutions related to veterinary and animal movement issues.

- a) US Institutions:
 - Toledo Zoo, Wildlife Conservation Society/Bronx Zoo, San Diego Zoo.
 - Veterinary and other Medical or non-Medical Universities and Colleges (to be determined as opportunity is identified or needed).
 - US Fish and Wildlife Agency, IUCN, CBSG, OIE.
- b) Tanzanian institutions:
 - Organizations: LKEMP, WCS, Toledo Zoo, Sokoine University (SUA), University of Dar Es Salaam, Ministry of Livestock Development Veterinary Services, World Bank.
- c) Contacts to be developed as needed and as processes develop:
 - All workshop participants, in particular those working with Health related issues.
 - **Responsible:** ?

Time frame: Ongoing.

Action Step 14: Develop a healthy diet (optimization and quantification) for captive KSTs.

- a) Review of Peter Hawkes Kihansi Gorge insect and gastrointestinal samples to identify KST prey items.
 - Generate summary information to be used to create most appropriate recommendations for in-country diet (e.g., types and volumes (min and max number) of prey items).
 Responsible: PH, WS.
 Time frame: 11/07.

b) Captive Diet: Generate summary information of existing diet and supplements.

• Supplements will be required for any cultured food items both in US and Tanzania.

• Create recommended general captive diet plan. **Responsible:** WS, TH, AB, JP. **Time frame:** 0/07

Time frame: 9/07.

3. We lack infrastructure and expertise in TZ to maintain a captive, biosecure KST population.

Solution 1: Develop a trained, dedicated, local animal care staff for KST (pilot species test project?).

Action Step 1a: Recruitment/assignment and training of several detailoriented, Kihansi-based husbandry staff with a background in ecology and biology (4-year degree and experience with amphibians preferred). Training will include the following:

- Review of husbandry document.
- Send candidates to Amphibian Biology and Management School 10/07 and two weeks minimum at Toledo and Bronx.
- Keeper exchange with Toledo and Bronx zoos.
- Potential for future amphibian course in Tanzania.

Responsible: Wilfred Sarunday

Time frame: Selection made by 7/07 for visa purposes.

Obstacles:?

Funding: World Bank?

Collaborators: Toledo and Bronx Zoos.

Measurable outcomes: A fully-trained TZ staff for maintaining KSTs in captivity.

Solution 2: A fully equipped, biosecure facility for KST in TZ [building near visitor center should serve the purpose, alternative is a retrofitted shipping container].

Action Step 2a: Develop biosecure facility in TZ. Facility location up for discussion in plenary (Dar and/or Kihansi).

- Institute Panama guidelines for multiple levels of biosecurity; water filtration/sterilization/storage; backup electrical generation; wastewater sterilization with UV or 1% bleach.
- Collaboration on facility design and construction.
- Proposal for facility design.

Responsible: Wilfred Sarunday

Collaborators: Gerry Marantelli, Toledo and Bronx zoos.

```
Funding: World Bank?
```

Measurable outcomes: A fully equipped biosecure facility or facilities in TZ.

Timeline: ?

Solution 3: Animal healthcare and diagnostics lab access [communication/training of TZ experts and maintain open lines of communication with US experts] *simultaneous implementation with facility

Action Step 3a: Obtain in country veterinary consultants and services:

- Sokoine University of Agriculture in Morogoro.
- Ministry of Livestock.
- University of Dar es Salaam.

Action Step 3b: Develop in country pathology:

- Networking with US experts.
- Training internship at US facility.
- Distance learning technology for collaboration (Euthanasia and preservation as cost effective alternative to treatment).

Responsible: ? Collaborators: Toledo and Bronx zoos. Funding: World Bank? Timeline: ?

Solution 4: Develop media, educational, and public outreach materials and programmes [television, school, t-shirts, etc.].

Action Step 4a: Defer to LKEMP/NEMC/Wildlife Division. **Responsible:** to be determined.

Solution 5: Research opportunities focused on Kihansi [current students have not necessarily focused on the Kihansi system, although funding has been provided by LKEMP].

Action Step 5a: Continue to develop Kihansi ecosystem studies with Tanzanian universities.

Responsible: to be determined.

Reintroduction Problem Statements

1. We lack a reintroduction plan consistent with IUCN guidelines.

- I. A comprehensive reintroduction plan including (all in guidelines):
 - 1. Feasibility study:
 - a. Habitat:
 - i. **A plan for permanent monitoring and maintenance of the unique environment**
 - b. Species.
 - c. Sociopolitical/Economic.
 - 2. Planning and Implementation.
 - 3. Post-release Monitoring.
- II. Enforcement of National Legislations and CITES Appendix 1 #2.

Solution 1a: A comprehensive Re-introduction Plan consistent with IUCN Guidelines (with modification of the guidelines as necessary – see outcome).

Action step 1a: A feasibility study undertaken by a multidisciplinary team to determine when a re-introduction of Kihansi Spray Toads (KST) is possible in the Kihansi Gorge, Tanzania. As per the three main criteria 1) habitat, 2) species and 3) socio-political and economic issues.

Responsible: Ministry of Natural Resources & Tourism (Wildlife Division) **Resources needed:**

- Funding
- Scientific equipment for in situ surveys
- Vehicles

Time frame: Inform the Director, Wildlife Division by August 2007 of the intention to conduct a feasibility study by LKEMP/NEMC. **Obstacles:** Funding

Collaborators: Ministry of Energy & Minerals, Ministry of Environment, Division of the Environment, Ministry of Water, NEMC, TANESCO, University of Dar, Local Governments, Rufiji Water Basin Office, TAWIRI, Toledo Zoo, Bronx Zoo, Trade Record Analysis, Press

Measurable outcomes:

- 1. A report that contains the following:
 - Whether to conduct a Re-introduction into the historic range and/or a Conservation Introduction.
 - Information whether there are any remnant wild populations in the historic range.
 - A plan for permanent monitoring and maintenance of the unique environment ecosystem indefinitely (i.e. spray system).
 - Evaluation of reasons for previous decline in the habitat and elimination or reduction of these threats to a sustainable level.
 - A comprehensive disease baseline data for the release site.
 - Thorough socio-economic studies to assess the attitudes of local communities and harness support for the release.
 - Design of pre- and post- release monitoring program with respect to the original threat so that each re-introduction is a carefully designed experiment.

Action step 1b: When appropriate the planning and implementation of the KST re-introduction project in the Kihansi Gorge, Tanzania.

Responsible: Ministry of Natural Resources & Tourism (Wildlife Division) **Resources needed:**

- Funding
- Scientific equipment for in situ surveys
- Vehicles
- Biosecure facility for breeding and preparing toads for release.

Time frame: Dependent on the completion of the feasibility stage.

Obstacles: Funding

Collaborators:

• Ministry of Energy & Minerals, Ministry of Environment, Division of the Environment, Ministry of Water, NEMC, TANESCO, University of Dar, Local Governments, Rufiji Water Basin Office, TAWIRI, Toledo Zoo, Bronx Zoo, Trade Record Analysis, Press

Measurable outcomes:

- Establishing a multidisciplinary team with access to expert technical advice for all phases of the program.
- Establishing a captive-breeding facility at Kihansi Gorge.
- Identification of short- and long-term success indicators including amphibian bioassays controlled captive interactions between captive-bred KST and sympatric species.

- Development of transport plans for delivery of stock to the country and site of reintroduction (the welfare of animals for release and other species at the release site is of paramount concern through all these stages).
- Determination of release strategy.
- Development of conservation education for long-term support.
- Professional training of individuals involved in the long-term program.
- Public relations through the mass media and in the local community.
- Involvement of local people in the program.

Action step 1c: Post-release monitoring of the KST in the Kihansi Gorge, Tanzania. Responsible: Ministry of Natural Resources & Tourism (Wildlife Division). Resources needed: Funding, scientific equipment for in situ surveys, vehicles. Time frame: Dependent on the completion of the planning and implementation stage. Obstacles: Funding.

Collaborators: Ministry of Energy & Minerals, Ministry of Environment, Division of the Environment, Ministry of Water, NEMC, TANESCO, University of Dar, Local Governments, Rufiji Water Basin Office, TAWIRI, Trade Record Analysis, Press

Measurable outcomes:

- Scientific monitoring of released individuals.
- Evaluation of success indicators.
- Continued monitoring and maintenance of unique environment at the release site.
- Continued public awareness through the mass media.
- Dissemination of results of post release monitoring through the scientific and popular literature.
- Evaluation of cost-effectiveness and success of re-introduction techniques.

Action step 2: Enforcement of National Legislation and CITES.

Responsible: Wildlife Division.

Resources needed: Wildlife rangers, Funding, Vehicles.

Time frame: Dependent on implementation of KST in Kihansi Gorge. **Obstacles:** Funding, Staff.

Collaborators: Police and Courts of Law, Rufiji Water Basin Office, TANESCO, NEMC, Local Governments.

Measurable outcomes:

- Increased presence of wildlife law enforcement officers in release area.
- Increased vigilance at ports of departure i.e. avoid smuggling by training custom officials in recognizing this and other related species.
- This species does not enter the illegal pet trade in-country and internationally through poached individuals re-introduced (or through conservation introduction(s)) in Tanzania.

Plenary Comments

- Allan Pessier: What is definition and how will biosecurity be addressed prior to release? Controversy over potential caesarian extraction of toadlets destined for release.
- Kim Howell: What environmental factors need to be clarified in gorge ecosystem?
- Kevin Zippel: Which is more important...large captive population vs. genetic diversity?
- R. Andrew Odum: Population size and genetic diversity are not mutually exclusive. Mean kinship between groups can be calculated.
- Gerry Marantelli: Bottlenecks are known to exist, possibly in wild. This species such as others with limited range may be adapted to cope with inbreeding. Group swapping techniques. Individual physical identification may be possible for combination into large groups without losing parentage information.
- Tim Herman: Should small groups of animals with known parentage be combined into large groups, potentially increasing reproduction, but losing parentage info?
- Sarunday: Will it be possible to be send animals back to a captive facility in TZ?
- Newmark: Can facilities be feasibly expanded to accommodate a much larger US population?
- Odum: Only limited by funding.
- Marantelli: Populations should be cleaned for pre-release while population is expanded.
- Herman: Facilities must be able to house much larger groups than cutoff limit due to potential for rapid population growth.
- Pramuk: Consider bringing other zoos back into the program which previously were involved?

Final comments

REINTRODUCTION

Add zoos to collaborators

Ministry of Environment is within the Division of the Environment? Change wording to "when possible" to "if possible"?

Continuous research and attempts will be made to reintroduce toads and

overcome Obstacles

Tanzanian community would like to see an endpoint

Separate plan to transfer toads back to country

Add to collaborators: vice president's office department of environment, press,

Trade Record Analysis

WORKING TIME FRAME:

2007		
	May	PHVA
	June	Determine designs and commissioning of biosecure facility @UDSM
		Start approvals at UDSM and Wildlife Division
		Zoos begin "toad cleaning" process
	T 1	Apply for US, TZ, CITES export/import permits, approvals
	July	ID husbandry trainees
	August	Complete KST husbandry manual
	September	Initiation of proposal for reintroduction plan Develop processes and tools to create biosecure population
	September	Completed comprehensive disease survey of in situ and ex situ
		amphibian populations
		Improved and expanded disease diagnostics and treatment options
	October	TZ trainees attend Amphibian Biology and Management school in
		Toledo and stay for extended training at Bronx and Toledo with
		KST
		Possible approval for facility at UDSM
	D 1	Complete diet analysis
	December	"Clean" frogs in USA Permits cleared in US and TZ
2008		Permits cleared in US and TZ
2000	January	Facility ready at UDSM
	e united y	Testing of "clean" toads in US
	February	10-30 KST arrive in TZ for testing and practical care at UDSM
		Feasibility study complete, proceed with, or modify reintroduction
		plans
	May	Testing of TZ KST
	C t 1	More frogs from USA <i>as available</i>
2009	September	KST transfer from UDSM to Kihansi
2009	September	Release of first KST to Kihansi gorge

Kihansi Spray Toad PHVA

Bagamoyo, Tanzania 14-17 May 2007

Final Report



Section 8 Working Group Report: Modeling

Kihansi Spray Toad PHVA Modelling Report

Working Group Participants

James Gibbs, Kerryn Morrison, R. Andrew Odum

Demographic modeling is a valuable and versatile tool for assessing risk of decline and extinction of wildlife populations. Complex and interacting factors that influence population persistence and health can be explored, including natural and anthropogenic causes. Models can also be used to evaluate the effects of alternative management strategies to identify the most effective conservation actions for a population or species. Moreover the process of model building can highlight data deficiencies, which can, in turn, help to identify research needs. Such an evaluation of population persistence under current and varying conditions is commonly referred to as a population viability analysis or "PVA."

The simulation software program Vortex (v9.58) was used to examine the viability of the Kihansi Spray Toad ("KST") populations under various scenarios in captivity in the United States of America and Tanzania, and within the species original habitat in the wild in Tanzania. Program Vortex uses Monte Carlo simulation to integrate the effects of deterministic forces and stochastic (demographic, environmental, and genetic) events on wild populations. The program begins by creating individuals to form the starting population and stepping through life cycle events (*e.g.* births, deaths, dispersal, catastrophic events), typically on an annual basis. Events such as breeding success, litter size, sex at birth, and survival are determined based upon designated probabilities. Consequently, each run (iteration) of the model produces a different outcome. By running any given model hundreds of times, it is possible to examine the probable outcomes. For a more detailed explanation of Vortex and its use in population viability analysis, see Lacy (1993, 2000) and Miller and Lacy (1999).

This population model was designed to assess the viability of the KST both in captivity and in the wild following a reintroduction program. There are currently captive populations of the KST at the Toledo Zoo and the Wildlife Conservation Society's Bronx Zoo in the USA. The KST is thought to be extinct in its natural habitat in the lower Kihansi River Gorge in Tanzania. The current, anticipated plan is to transfer (probably excess) KST from the Toledo and Bronx Zoos to a captive facility (or two) in Tanzania, with at least a captive facility at the Kihansi Gorge close to the release site. From there, a reintroduction program into the gorge is planned. Although the natural habitat in the gorge has been highly altered, an artificial sprinkler system has been installed to mimic optimal natural conditions and restore some of the habitat that remains.

The modelling performed herein was based only on data collected at the Toledo Zoo, which maintained the KSTs in small cohorts in separate containers allowing for relatively easy collection of information of KST demography. The Bronx Zoo maintained its collection in far larger containers with many more toads in each. Besides the population size, the individual reproductive and population parameters for the Bronx Zoo population were therefore not available. No reproductive data were collected from the wild before the KST went extinct and thus assumptions were required to be made for some, key aspects of the modelling ., such as the carrying capacity invoked in various scenarios. Thus, it is important to recognize that the model outputs are most useful in comparisons among scenarios rather than in terms of their specific

outputs for any given scenario. Moreover, it must be recognized that the modelling is based on demographic data gathered in captivity at the Toledo Zoo population and is only as accurate as permitted by those estimates. Further modelling should be completed as more information is obtained in the future, so that better understanding and more realistic simulations can be obtained.

Vortex Baseline Model Parameters

The final values used in the baseline model are described below. The baseline model was run for 1000 independent iterations. The population was modelled for 50 years (about 30 generations) so that long term trends could be observed. This allows results to be viewed in shorter time periods, so that short-term and long-term management actions and impacts can be considered. It was also suggested at the workshop that this is an appropriate temporal window because the Kihansi Gorge hydroelectric project life expectancy would probably be around 50 years.

Note that although the baseline model had two captive populations (Toledo and Bronx), the datasets were the same and were based on the Toledo Zoo data. The initial population size was, however, known and specific to both.

Population parameters

<u>Extinction definition</u>: Only 1 sex remains It was agreed at the workshop that extinction be defined occurring when only one sex remaining

Number of populations: Two

The baseline model was developed on the current situation of two captive populations based at the Toledo Zoo and the Wildlife Conservation Biology's Bronx Zoo.

Initial population size: (see table below)

April 2007 age-class census data from the Bronx and Toledo zoos were used in the model.

	Toledo Zoo		Bronx Zoo	
Age	Females	Males	Females	Males
1	51	51	171	167
2	8	7	7	25
3	30	30	4	2
4	2	1	0	0
5	0	0	0	4
Total	18	30	380	

Carrying capacity: 1000

It was agreed that both Toledo and Bronx Zoo had the capacity to maintain a maximum of 1000 individual KST.

Catastrophes: Disease only

The one catastrophe included in the baseline model was disease, which the workshop participants agreed was a highly probable scenario. Participants agreed that a disease catastrophe had a

frequency of 33% and would probably have little effect on reproduction (0.05) and a moderate effect (0.5) on survival.

Demographic and genetic parameters

Inbreeding depression: No

It was noted at the workshop that there seemed to be no evidence of inbreeding depression in similar species of amphibians and hence it was agreed that it not be included in the model.

Concordance between environmental variation in reproduction and survival: No

Due to the fact that the captive facilities had seen high reproduction and low survival at times, it was agreed that for the purposes of this model that there be no concordance between environmental variation in reproduction and survival.

Mating system: Polygynous

The workshop participants suggested that a polygynous mating system be was the most appropriate situation.

Age of first offspring for males and females: 1 year

Lee, Zippel, Ramos and Searle (2006) noted that KSTs were first seen in amplexus at 7 months of age with males calling by then as well, but that females had visible follicles developing at only 8.5 months. They also noted that the gestation period was 30 - 60 days. Based on the fact that this variable for the model relates to the average age of first offspring, the workshop participants agreed that 1 year was probably a good approximation of age at first breeding.

Maximum age of reproduction: 5 years

Bronx Zoo observed a few individuals of 5 years old, but none older.

<u>Maximum number of progeny per year</u>: 22 Toledo Zoo observed one female giving birth to 22 young.

Sex ratio at birth-in % males: 50%

The workshop participants agreed that due to a lack of knowledge on the sex ratio at birth, that it be assumed that it is around 50%.

Percentage of adult females breeding: 70%

The KST is maintained in group enclosures and individual identification of each animal is not possible in most situations. This makes assigning each birth event to a single female impossible. Using data from the Bronx and Toledo zoos, it was the consensus of the caretakers of the toads that about 70% of the post one-year age-class females will produce offspring. An EV of 10% was used.

<u>Mean number of offspring per female per year</u>: 9 (SD = 5)

The number of offspring produced per birthing event was calculated from Toledo KST data from March 2003 to 1 March 2007. The KST is reasonably secretive and the offspring very small making census problematic. Censuses were performed when neonates were observed in the

enclosure during normal cage maintenance. To fully count the newborn neonates, the enclosure must be entirely dismantled. These animals are also maintained in groups where there are multiple adult females in each cage, thus it is possible that more than one female gave birth in each recorded event. Two of the events were considered multiple births with 32 and 42 offspring counted. These were considered two birthing events in each cage with 16 and 21 offspring being produced per female respectively. A total of 27 censuses of newborn toadlets were performed when neonates were observed. This was then considered as a total of 29 individual events.

<u>Mortality rates</u>: Year $1 = 24\% \pm 9.6\%$; Adults = $32\% \pm 12.8\%$

Although mortality data were outlined in Lee *et. al.* 2006 for the first 31 months of the KST history at the Bronx Zoo, it was agreed that only data from 2005 through 2006 be used to determine mortality rates. The numbers of wild-caught KST captured in the Gorge in 2000 and imported into the U.S. declined precipitously over the first six months of the ex-situ program to \sim 15% of the original 499. A variety of health issues and a lack of husbandry expertise with *Nectophrynoides* caused this significant mortality rate, which continued through 2004. By May 2004, <100 KST remained in captivity. A great deal of effort was made to resolve these issues and mortality rates decreased past mid 2005 (LKEMP, 2007). For this reason only mortalities in this 2005-2006 have been included in the mortality rates under the assumption that these data are more reflective of the current and future population performance.

Mate monopolisation: 50% of males in breeding pool

The workshop participants agreed that although every male had the potential to breed, some males were more dominant than others and some held better territories and had to attract a female successfully to breed. For this reason, the participants agreed that not all males were in the breeding pool and that 50% was a reasonable approximation.

Baseline Model Results

Deterministic results

The demographic rates (reproduction and mortality) included in the baseline model can be used to calculate deterministic characteristics of the model population. These values reflect the biology of the population in the absence of stochastic fluctuations, inbreeding depression, limitation of males, and immigration / emigration. Deterministic results are useful for examining whether the base model generates realistic for the species and population being modelled.

The deterministic projection from the baseline model describes a population that shows strong growth when resources are abundant (r = 0.661), enabling the population to increase by 94% (λ =1.937) in one year. The workshop participants noted that although probably realistic for captive populations, the wild population could exhibit a much higher lambda, based on census data collected in the Kihansi Gorge.

A generation time of 1.66 years was given for males and females, which the workshop participants contended was realistic.

Baseline model

The baseline model (Figure 1) indicated that both the Toledo and Bronx populations increase significantly in the first 3 years and then stabilise at what appears to be a relatively sustainable population ($r = 0.43 \pm 0.98$) given the estimates of carrying capacity available. This final mean population size was below the estimated carrying capacity of 1000 individuals and was likely caused by the high variability around the mean mortality and reproductive rates used in the model. The probability of extinction for Toledo Zoo was calculated at 0.154 and for Bronx at 0.144, the slight difference being attributed only to the larger initial population size at the Bronx. The average probability of extinction of 0.149 (for Toledo and Bronx combined), which implies only a 75% chance of survival in captivity under current conditions. In both cases, genetic Heterozygosity (H) after 50 years was calculated at 0.83, which indicates a somewhat undesirable loss of genetic diversity (relative to the target H of 0.90 ideally in captivity).

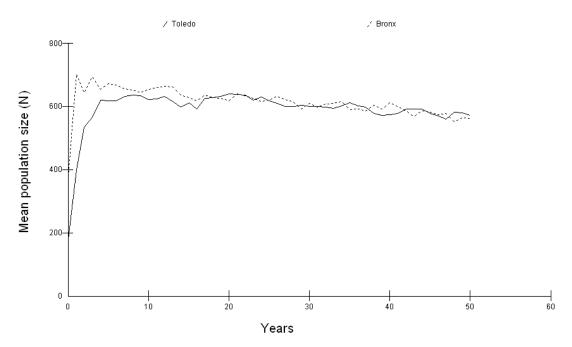


Figure 1: Baseline model showing the results of the Toledo and Bronx Zoo populations over a period of 50 years.

Sensitivity analysis

The baseline model was developed using primarily data collected from the captive population at Toledo Zoo, with some input from the Bronx Zoo history. To investigate areas of where uncertainty in the parameter values could unduly affect model outcomes, sensitivity testing was conducted to explore the sensitivity of the model results to key model parameters. The outcomes from baseline values for each variable in the model were compared with those obtained during sensitivity analyses where the variable was increased and decreased by 10% for all variables where this was possible. In addition, the sensitivity analyses were made with concordance of reproduction and survival, age of first offspring at 2 years, maximum age of reproduction at 4 years, maximum number of progeny per year at 20 and 26 and the exclusion on catastrophes. All sensitivity analyses were run for 1000 iterations with a carrying capacity of 60 000 (Vortex limit)

so that this would minimise limits on population growth and so have less of an effect on the results.

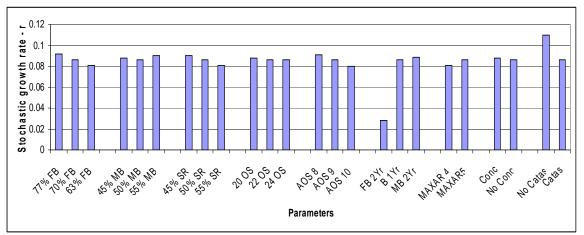


Figure 2: Stochastic growth rate (r) that varied % of females breeding (FB) (baseline 70%); % males in breeding pool (MB) (baseline 50%); sex ratio in % males (SR) (baseline 50%); maximum number of offspring (OS) (baseline 22); average number of offspring (AOS) (baseline 9); average age of first male breeding (MB) and female breeding (FB) (baseline 1 year for male and female); concordance of reproduction and survival (conc) (baseline no concordance) and no catastrophe (No Catas) (baseline with catastrophe).

The sensitivity analysis (Figure 2) indicated that model outputs are most sensitive to two reproductive parameters: catastrophes and age of first reproduction for females. By increasing the age of first reproduction for females from 1 to 2 years, the stochastic growth rate decreases as the number of years available for females to breed decreases. An increase in growth rate follows the removal of a catastrophe which is to be expected as the frequency of catastrophes in the baseline model was high (33% chance in any one year) and when occurred, resulted in a 50% mortality rate.

Sensitivity evaluation in relation to mortality rates indicated that stochastic growth rate (r) of the baseline against a 10% increase and 10% decrease for each of the sex and age class variables in the model showed a limited effect on model outputs, with all r remaining at 0.08 (range 0.082 to 0.089). The model is therefore not too sensitive to mean mortality rates.

Catastrophes

Any examination of the role of catastrophes on the future of the KST consider that some catastrophes, e.g., a severe outbreak of a amphibian specific Chytrid fungus, could cause the population to go extinct in an area, regardless of the population size at the time. Herein we consider non-devastating catastrophes, for example associated with less lethal amphibian diseases, and in the baseline model, defined a catastrophe to be a disease which has a 33% chance of occurring in any one year, and at that time, will cause a decline of 50% due to mortality and will reduce breeding by 95%. This was a best guess provided by the workshop participants. For this reason, a range of catastrophe frequencies and a range of its impact on reproduction and survival were run in the model and compared.

Figures 3, 4 and 5 show the probabilities of extinction under a varying range of catastrophe frequencies and severity values for reproduction and survival. As the frequency increased, so too did the probability of extinction. A decrease in productivity though a reduction in reproduction in years of catastrophes, resulted in the clearest increase though in the probability of extinction.

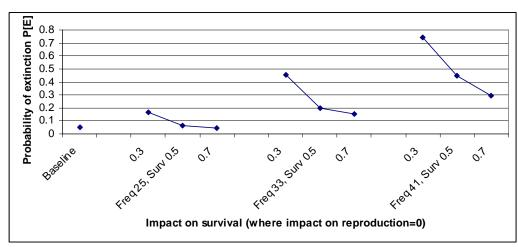


Figure 3: Probability of extinction of the population with different frequencies of catastrophe occurrence and a range of impacts on survival (where 0.3 has the greatest affect and 0.7 the least) when the severity of the catastrophe on reproduction is 0 (i.e. no reproduction)

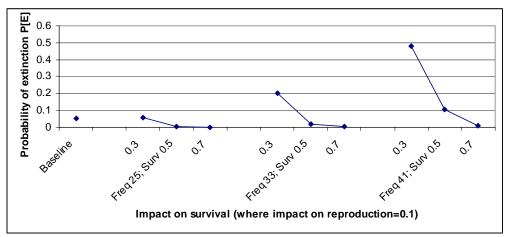


Figure 4: Probability of extinction of the population with different frequencies of catastrophe occurrence and a range of impacts on survival (where 0.3 has the greatest affect and 0.7 the least) when the severity of the catastrophe on reproduction is 0.1 (i.e. a 90% reduction in reproduction)

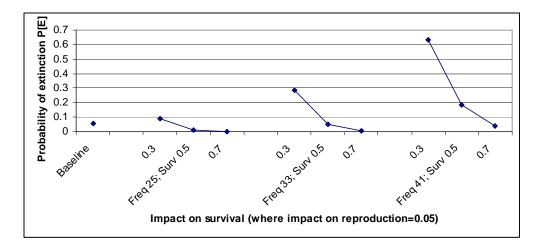


Figure 5: Probability of extinction of the population with different frequencies of catastrophe occurrence and a range of impacts on survival (where 0.3 has the greatest affect and 0.7 the least) when the severity of the catastrophe on reproduction is 0.05 (i.e. a 95% reduction in reproduction when a catastrophe event occurs)

It appears that the species has a strong capacity to recover in numbers following a catastrophic event, even if large numbers of individuals die in any given mortality event. This is as a result of the species' breeding biology and capacity for high population growth rates. However, a loss in reproduction in a year of catastrophe effects on mortality strongly limits a population's ability to recover. For this reason, it is important that any future research during a catastrophic event carefully record the effects on both reproduction and mortality.

Management Scenarios

Two sets of management scenarios were run. The first was based on the suggestion that all KST were returned to Tanzania and then a release programme to the wild organised from there. The second set of scenarios was based on the suggestion that for a period of time excess KST from Toledo and the Bronx were sent to a captive facility in Tanzania and releases then organised from there. Although workshop participants wanted KST to be released into several sites in the Gorge, it was decided that only one wild population be modelled as a result of the uncertainties related to how the KST would fare in the wild. As more information is obtained and a better understanding achieved of this species' biology, the model should be expanded to incorporate populations established at multiple wetlands, each potentially with differing habitat quality.

None of the workshop participants had an understanding on how the wild population would react or how well the Tanzanian captive facility would fare. There seemed to be widely differing opinions on this and hence an average (baseline), worst case and best case scenarios were run for each of the scenarios. 500 iterations were run for each of the scenarios.

All KST sent back to a Tanzanian captive facility and released into the Kihansi Gorge

Within the first year, it was noted that all KST were sent to the captive facility in Tanzania (for the purposes of the model, this was called Kihansi Rearing Facility (KRF)) by allowing for a 100% dispersal from the captive facilities to KRF in Vortex. It was assumed that no releases to the Kihansi Gorge (for the purposes of the model, this was called "Gorge") would occur within the first 3 years in order that captive husbandry was improved and any disease transmission minimised. Thereafter, it was assumed that a release programme would be instituted from KRF into the Gorge annually between years 3 and 8. In order to have all KST harvested from KRF go into the Gorge, Vortex was set to consider translocation so that supplements were obtained from the last population, which was the Gorge and all harvests, for the purposes of the model-KRF. Bearing in mind that the workshop participants felt that KRF would have a carrying capacity of 1000, it was assumed that any KST in excess of this would be released. To facilitate this in the model, an optional criterion for harvest was used : (N>1000). It was then assumed that 50% of the released KST would be female and 50% male, and to achieve this in the model, the number of females and males released (under harvest) were given the following function: (N-1000)*0.5.

Three scenarios for each the KRF and the Gorge were developed – intermediate (based on the baseline data), worst case and best case, using variability in percentage of females breeding, average number of offspring produced and mortality. Table 1 outlines the variables changed. A carrying capacity of 7500 was given to the Gorge.

		% EV in % female breeding	Average number of young produced	Mortality of 0-1 age class	Mortality of adult age class
Worse scenario	case	14	6	26	35
Intermediate (baseline)		10	9	24	32
Best scenario	case	7	12	22	29

Table 1: Vortex input variables used for the various scenarios

In addition, a set of scenarios for each of the KRF/Gorge scenarios were run to determine the impacts on the population if the sprinkler system were to fail for whatever reason for a short period of time. To do this, it was added as a catastrophe with a frequency of 10% (a probability of 0.1 of it happening in any year), a reproductive severity of 0.5 (i.e. a 50% reduction in reproduction in that year) and a survival impact of 0.75 (i.e. 25% decline in the population). Note that it assumed that the sprinkler systems malfunctioned for a period of one year only at any one time.

Table 2: Outcomes of the scenarios, showing probability of extinction (P[E]) and total population size of all extant populations (N). Note that due to all KST being removed from the USA, they would automatically have a P[E] of 1 and N=0.

	KRF	Gorge
Scenario	P[E]	P[E]
Best case Kihansi; best case Gorge	0.06	0.07
With sprinkler catastrophe	0.05	0.07
Best case Kihansi, intermediate case Gorge	0.06	0.08
With sprinkler catastrophe	0.07	0.09
Best case Kihansi, worst case Gorge	0.05	0.13
With sprinkler catastrophe	0.05	0.19
Intermediate case Kihansi, best case Gorge	0.11	0.09
With sparkler catastrophe	0.13	0.10
Intermediate Kihansi, intermediate case Gorge	0.12	0.12
With sprinkler catastrophe	0.11	0.13
Intermediate Kihansi, worst case Gorge	0.14	0.19
With sprinkler catastrophe	0.14	0.25
Worst case Kihansi, best base Gorge	0.35	0.20
With sprinkler catastrophe	0.34	0.21
Worst case Kihansi, intermediate case Gorge	0.33	0.25
With sprinkler catastrophe	0.37	0.25
Worst case Kihansi, worst case Gorge	0.37	0.36
With sprinkler catastrophe	0.30	0.35

As expected, the probability of extinction generally increases as you move from best to intermediate to worst case scenario (Table 2) (some irregularities in this trend are due to model stochasticity).

Of particular note (Table 2), the Gorge is most affected when the KRC scenario is at its worst. This is due to the fact that the KRC has a relatively higher probability of extinction which would obviously affect the number of KST that could be released in a reintroduction programme. This in turn would mean that the Gorge population was at greater risk of going extinct.

For both the KST population in the Gorge at its best or intermediate, a failure of sprinklers in the Gorge had a limited impact on the population. However, if the KSTs follow the worst case scenario and the sprinkler systems fail, the probability of extinction increases. However, this difference between a sprinkler catastrophe and no catastrophe decreases when the KRF KST are functioning in a worst case scenario.

Clearly, Table 2 shows that the best case scenario would be when the KST in the KRF and in the Gorge followed the best case scenario and the sprinklers never failed.

Excess KST sent from Toledo and Bronx Zoos to KRF and excess from there released into the Gorge

This model took all KST in excess of 1000 from each of Toledo and Bronx Zoos and sent them to the KRF, for a period of 6 years. From the KRF, all KST in excess of 1000 for the same 6 years, were released into the Gorge. The same variables outlined in table 1 and in the management scenarios above were used. Within Vortex, this was accomplished using the translocation under special options. KRF was the fourth population (last) so that any harvests from Toledo and Bronx Zoos automatically went into KRF. The Gorge was made the third population and supplementation was then used to obtain excess KST from KRF.

Table 3: Outcomes of the scenarios, showing probability of extinction (P[E]) and total population size of all extant populations (N) if populations are maintained in captivity in the USA. Note that due to both Toledo and Bronx having the same breeding variables and hence very similar outcomes, only the Toledo Zoo figures are shown.

	Toledo	KRF	Gorge
Scenario	P[E]	P[E]	P[E]
	0.40	0.07	
Best case Kihansi; best case Gorge	0.16	0.07	0.03
With sprinkler catastrophe	0.15	0.06	0.04
Best case Kihansi, intermediate case Gorge	0.17	0.07	0.07
With sprinkler catastrophe	0.09	0.07	0.10
Best case Kihansi, worst case Gorge	0.16	0.08	0.15
With sprinkler catastrophe	0.13	0.07	0.21
Intermediate case Kihansi, best case Gorge	0.14	0.10	0.04
With sparkler catastrophe	0.15	0.13	0.06
Intermediate Kihansi, intermediate case Gorge	0.15	0.14	0.05
With sprinkler catastrophe	0.19	0.14	0.08
Intermediate Kihansi, worst case Gorge	0.16	0.13	0.17
With sprinkler catastrophe	0.14	0.14	0.22
Worst case Kihansi, best base Gorge	0.16	0.32	0.05
With sprinkler catastrophe	0.00	0.28	0.01
Worst case Kihansi, intermediate case Gorge	0.14	0.32	0.07
With sprinkler catastrophe	0.15	0.32	0.11
Worst case Kihansi, worst case Gorge	0.17	0.33	0.15
With sprinkler catastrophe	0.17	0.344	0.22

Table 3 differs from Table 2 in that both Toledo and the Bronx Zoos maintain their populations but that KST in excess of 1000 at each institution for a period of 6 years are transferred to KRF. The Toledo population (and in turn the Bronx) maintains a relatively constant probability of extinction and population size irrespective of scenario in the Gorge or KRF. This is expected as they are not linked in any way, except that excess KST are transferred to KRF.

KRF experiences a considerably greater increase in probability of extinction when its KST function at their worst according to the model. Interestingly, the probability of extinction in the KST population in the Gorge never increases above 0.22 when captive populations are maintained in the USA, and never above 0.17 when the sprinkler failure is not included as a

catastrophe. The Gorge population size however is relatively smaller (Table 3) when USA captive populations are maintained than when all USA KST are moved to KRF (Table 1). Due to the 6 years of KSTs supplementing KRF, it is fair to assume that more KST are released into the Gorge each year during the 6 years reintroduction years and hence the Gorge is not as dependent on Kihansi as it was in Table 2.

Medical interventions: Caesarean Section

The workshop participants considered the possibilities of removing all young via Caesarean sections to improve the survivorship of young KST. This was done in the model by giving all adult female KST a mortality rate of 100% (i.e. to simulate their death resulting from the operation), increasing the mean number of young to 12 (from 9) and decreasing the mortality rate of 0 - 1 year male and female KST to 20% (from 24%).

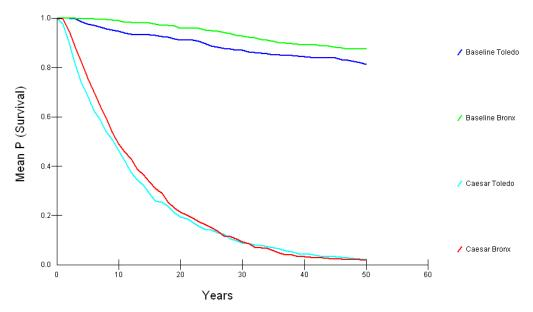


Figure 6: The differences in Probability of survival of both Toledo and Bronx KST populations if Caesarian sections are carried out on 1st year female

Figure 6 shows clearly that the probability of survival of both captive populations would decrease significantly to a probability of extinction of 0.975 at 50 years. If Caesarean sections were to be considered, it is recommended that consideration be given to the percentage of females involved in the procedure and also the number of years such a management option be considered for.

Summary

This model has been built on data collected from one captive population, and extrapolated to a further three populations, all realistically "living" under totally different environments and conditions. General concurrence on estimates of model parameters was obtained from workshop participants and baseline simulations produce patterns of population growth that workshop participants considered consistent with their knowledge of how the KST populations behave in the wild and in captivity. Data limitations nevertheless significantly constrain the outcomes of

the model. However, an attempt has been made to show the outcomes of various scenarios for each case and to look at a limited variation between worst, intermediate and best case scenarios. It is imperative however, that further modelling be conducted as new information on the KST is derived and improved models can be developed.

This said, the model indicated that the KST has a strong capacity for increase and recovers quickly after catastrophic events. Catastrophes had the ability to significantly impact on a population and its future probability of survival and in particular in relation to the severity of the impact of the catastrophe on reproduction. Age of first breeding was the most sensitive variable in the model and is probably not a significant factor as it appears that most females breed at one year of age. However, consideration should be given to the fact that should a large percentage of females only breed at two years of age, the growth rate of the population will be affected.

Conducting Caesarean sections on all pregnant female KST significantly increased the probability of extinction of the captive populations. However, further assessment of this and its impact on the number of young KST born and 0-1 year old mortality rates when compared to the current baseline data should be conducted.

A range of scenarios for both KRC and the Gorge were developed and not surprisingly, the probability of extinction increased as the reproductive situation of the respective population decreased from best to worst case scenarios. The modelling showed, however, that the best case scenario overall was for the captive populations to be maintained in the USA and excess KST relocated to KRC and from there, excess KST reintroduced into the Gorge.

References

- Lacy, R.C. 1993. *VORTEX*: A computer simulation model for Population Viability Analysis. *Wildlife Research* 20:45-65.
- Lacy, R.C. 2000. Structure of the VORTEX simulation model for population viability analysis. *Ecological Bulletins* 48:191-203.
- Lee, S., Zippel, K., Ramos, L., and Searle, J. 2006. Captive-breeding programme for the Kihansi spray toad at the Wildlife Conservation Society, Bronx, New York. *Int. Zoo Yb.* 40: 241-253
- LKEMP. 2007. Lower Kihansi Environmental Management Project (LKEMP) IDA Credit No 3456-TA: Issues paper for the proposed population and habitat viability assessment (PHVA) workshop for the preparation of recovery plan for the Kihansi Spray Toad (*Nectophrynoides asperginis*)
- Miller, P. S. and R. C. Lacy. 1999. VORTEX Version 8 users manual. A stochastic simulation of the simulation process. Apple Valley, MN: Conservation Breeding Specialist Group (SSC/IUCN).

Kihansi Spray Toad PHVA

Bagamoyo, Tanzania 14-17 May 2007

Final Report



Appendix 1

Habitat Group notes

Bagamoyo PHVA workshop: Habitat Group 1100 hrs Tuesday, 15 May 2007

Henry Ndangalasi, presenter KMHowell computer

Members: Vida Ngomuo Min of Water Kiungo John Alan Channing Henry Ndangalasi Gita Kasthala Shishira Magoma Ngalason Amani Msyani Lugenja Lillian

Original cards:

Issues raised in cards on the wall:

Dam leads to loss of habitat Habitat Destruction Gorge Habitat no suitable Water Releases insufficient Lack of Spray Change in Habitat Unstable Habitat Predation by safari ants Ecology not understood Restoration of wetland Introduction/reintroduction site

Changes: combine 1-3:

Dam lead to loss of habitat

Dam leads to loss of habitat Habitat Destruction Gorge Habitat no suitable Unstable habitat Changes in habitat Restoration of wetland habitat Lack of Spray; Water releases insufficient

Predation

Ecology of ecosystem not understood

Restoration of wetland habitat goes with others at beginning

Introduction, Re-introduction site choice

Magoma wanted to add another statement about upstream activities but this was felt to have been covered by problem statement 1 below

PROBLEM STATEMENTS:

1. Diversion of water has changed the habitat (some discussion here over wording: is it the DAM?) by reducing spray. Habitat needs to be restored.

2. Drying of the habitat has allowed predators access

(some discussion about use of the word "new" predators, this was explained that these predators were formerly not in the wetland, ie, army ants)

3. Ecology of the ecosystem is not understood

4. A suitable site for introduction/re-introduction of KST has to be chosen

Now prioritise:

	Rank			
1	9	3	1	1
2	3	4	7	2
3	3	3	4	4
4	1	4	2	7

Rank: 1 is 48, 2 is 32, 3 is 45 4 is 27

NEW RANKING OF PROBLEM STATEMENTS:

1. Diversion of water has changed the habitat (some discussion here over wording: is it the DAM?) by reducing spray (ranked 48)

2. Ecology of the ecosystem is not understood (ranked 45)

3. Drying of the habitat has allowed predators access

(some discussion about use of the word "new" predators, this was explained that these predators were formerly not in the wetland, ie, army ants) (ranked 32)

4. Choosing a suitable site for introduction/re-introduction of KST has to be chosen (ranked 27)

(Note: 4 reworded slightly as per group suggestion; also 1 reworded by addition of 2nd phrase)

ended: 11:45 hrs

Kihansi Spray Toad PHVA

Bagamoyo, Tanzania 14-17 May 2007

Final Report



Appendix II

Participant List

Participant List

INTERNATIONAL POPULATION AND HABITAT VIABILITY ASSESSMENT (PHVA) WORKSHOP HELD ON 14TH - 17TH MAY, 2007 AT PARADISE HOLIDAY RESORT - BAGAMOYO

S/No.	Name of Participant	Organization	Position	Contact Information
1.	Dr. Ladisy K. Chengula	World Bank	Senior Natural Resources Management Specialist	P. O. Box 30557, Kenya TEL: +254 – 20 - 3226416 E-mail: <u>lchengula@worldbank.org</u>
2.	Lt.Co. Serenge Mrengo	Bagamoyo District	District Commissionner Bagamoyo	
3.	Prof. William Newmark	World Bank	Consultant	P. O. Box KMNH, 1390 E Présidents Circule, SLC T TEL: 84112, USA
4.	Ms. Jane Kibbassa	World Bank	Task Team Leader	P. O. Box 2054, TEL: 0754 – 282 478 E-mail: jkibbassa@world Bank.org
5.	Eng. B. T. Baya	National Environment Management Council (NEMC)	Acting Director General, NEMC	P. O. Box 63154, Dar es Salaam TEL: +255 22 2134603 E-mail: <u>bbaya@hotmail.com</u>
6.	Dr. Wilfred N. Sarunday	LKEMP	National Project Coordinator, LKEMP	P. O. Box 40446, Dar es Salaam TEL: +255 22 2134434 E-mail: <u>lkemp@cats-net.com</u>
7.	Dr. Curthbert Nahonyo	Zoology & wildlife Conservation Department, University of Dar es salaam	Head of Department	P. O. Box 35064, Dar es Salaam TEL: +255 22 2410762 E-mail: <u>nahonyo@uccmail.co.tz</u>

S/No.	Name of Participant	Organization	Position	Contact Information
8.	Dr. Henry Ndangalasi	Botany Department, UDSM	Lecturer	P. O. Box 35065, Dar es Salaam TEL: +255 22 2410764 E-mail: <u>hjndangalasi@udsm.ac.tz</u>
9.	Mr. Yob M. Kiungo	Kilolo District Council	For District Executive Director (DED) - Kilolo District	P. O. Box 2324, Kilolo, Iringa TEL: 0784 - 405012 E-mail: <u>Kiungoym@yahoo.uk</u>
10	Ms. Gita Kasthala	IUCN – Tanzania	For Country Director, IUCN - TANZANIA	TEL: 0786 - 308490 E-mail: <u>gitakasthala@iucn.or.tz</u>
11	Mr. John Chikomo	Journalist Environment Team (JET)	Director	P. O. Box 15674, Dar es Salaam TEL: +255 22 2182240 E-mail: jchiko@yahoo.com
12	Mr. Said B. Mbwana	Wildlife Conservation Society of Tanzania (WCST)	Programme Development Officer	P. O. Box 71319, Dar es Salaam TEL: 0754 - 809547 E-mail: <u>sb-mbwana@yahoo.co.uk</u>
13	Eng. Elizabeth Nkini	Ministry of Water	Principal Water Officer and MTAC member	P. O. Box 9153, Dar es Salaam TEL: +255 22 2450244 E-mail: <u>elizasally@yahoo.com</u>
14	Mrs. Anna Maembe	National Environment Management Council (NEMC)	Director of Environmental Information and Outreach (DEICO)	P. O. Box 63154, Dar es Salaam TEL: +255 22 2134603
15	Ms. Lillian Lukambuzi	National Environment Management Council (NEMC)	Senior Environmental Management Officer	P. O. Box 63154, Dar es Salaam TEL: +255 22 2134603 E-mail: <u>lillian-luka@yahoo.com</u>

S/No.	Name of Participant	Organization	Position	Contact Information
16	Mr. Edward Msyani	College of African Wildlife Management, MWEKA	Lecturer	P. O. Box 3031, Moshi TEL: 0754 - 856564 E-mail: <u>emsyani@yahoo.com</u>
17.	Mr. Sylvester Sengerema	Ministry of Justice and Constitutional Affairs	State Attorney	P. O. Box 9059, Dar es Salaam TEL: 0756 - 955691 E-mail: jojojijos@yahoo.com
18	Mrs. Vida Ngomuo	Ministry of Water	Principal Chemist	P. O. Box 35066, Dar es Salaam TEL: 0754 - 970418 E-mail: vidangomuo@yahoo.com
19.	Mr. J. F. Killenga	Ministry of Natural Resources and Tourism (MNRT)	Director of Policy and Planning (for Permanent Secretary MNRT)	P. O. Box 9372, Dar es Salaam TEL: +255 22 2110604 E-mail: jfkillenga@yahoo.com
20	Mr. Hamdun R. Mansur	TANESCO	Environmental Engineer	P. O. Box 9054, Dar es Salaam TEL: 0713 - 562622 E-mail: <u>h.mansur@tanesco.co.tz</u>
21	Dr. Japhet J. Kashaigili	Sokoine University of Agriculture (SUA)	Lecturer	P. O. Box 3013, Morogoro TEL: 0754 207117 E-mail: jkashaigili@yahoo.co.uk
22.	Mr. George B. Kazimoto	Rufiji Basin Water Office (RBWO)	Officer In-charge Water Right Matters	P. O. Box 1798, Iringa TEL: +255 26 2720951-3 E-mail: kazimotogeorge@yahoo.co.uk
23	Mr. Mganga C. W. Majura	Vice President's Office, Division of Environment	Principal Town Planner	P. O. Box 5380, Dar es Salaam TEL: +255 22 2113983/2118416 E-mail: majuramganga@hotmail.com
24	Prof. E. K. Shishira	University of Dar es Salaam	Associate Research Professor	P. O. Box 35097, Dar es Salaam TEL: 0713 - 321219
25.	Mr. Francis Sabuni	Eastern Arc Mountain Conservation Endowment Fund (EAMCEF)	Executive Director, EAMCEF	P. O. Box 6053, Morogoro TEL: +255 23 2613660 E-mail: <u>eamcef@easternarch.or.tz</u>

S/No.	Name of Participant	Organization	Position	Contact Information
26		University of Dar es Salaam	Assistant Lecturer	P. O. Box 35064, Dar es Salaam
	Ngalasoni			TEL: +255 22 2410762
				E-mail: <u>wilirk@udsm.ac.tz</u>
27	Dr. Charles Msuya	University of Dar es Salaam	Senior Lecturer	P. O. Box 35064, Dar es Salaam
			/Scientist	TEL: 0754 – 566 574
				E-mail: <u>elizasally@yahoo.com</u>
28	Dr. D. A. Shilla	Faculty of Aquatic Sciences	Dean of Faculty	P. O. Box 35064, Dar es Salaam
		and Technology (FAST) –		TEL: 0786 - 594250
		UDSM		E-mail: <u>dshilla@yahoo.com</u>
29	Mr. Maynard	Center for Energy	Research Scientist	P. O. Box 5511, Dar es Salaam
	Lugenja	Environment and		TEL: 0754 - 408916
		Technology (CEEST)		E-mail: <u>mlugenja@yahoo.com</u>
30	Dr. Kim Howell	University of Dar es Salaam	Professor Zoology	P. O. Box 35064, Dar es Salaam
			Department - UDSM	TEL: 0754 588456
				E-mail: <u>kmhowell@udsm.ac.tz</u>
31	Ms. Devolent Mtui	Research and Monitoring	Research Scientist	P. O. Box 143, Mlimba
		Programme Officer		TEL: 0784809812
		(RAMPO) - LKEMP		E-mail: <u>deovolentem@yahoo.co.uk</u>
32	Mr. Chrispine Sirito	Tanzania Forestry Research	Research Officer	P. O. Box 95, Lushoto
	Njau	Institute (TAFORI) - MNRT		TEL: 0754 - 301524
				E-mail: <u>chrisirito@yahoo.com</u>
33	Mr. Alphaxed G.	Mufindi District Council	For District Executive	P. O. Box 223, Mufindi
	Magoma		Director (DED) –	TEL: +255 26 277 2663
			Mufindi District	E-mail: <u>magoma@yahoo.com</u>
34	Mr. Madaraka	Kilombero District Council	For DED – Kilombero	P. O. Box 263, Ifakara
	Amani		District Council	TEL: 0784 - 423044
35	Mr. Benjamini N.	Ministry of Natural	Principal Game Officer	P. O. Box 1994, Dar es Salaam
	Andulege	Resources and Tourism,	(Research and	TEL: +255 2866418
		Wildlife Division	Training) – Wildlife	E-mail: <u>bandulege@yahoo.co.uk</u>
			Division - MNRT	

S/No.	Name of Participant	Organization	Position	Contact Information
36.	Mr. Mkoma Masanyiwa	Ministry of Energy and Minerals	Forest Officer	P. O. Box 2000, Dar es Salaam TEL: 0717159308 E-mail: <u>masanyiwam@gmail.com</u>
37.	Dr. Kevin Zippel	CBSG	APO	P. O. Box 6821, USA TEL: 315 252 5092
38	Dr. Allan Channing	UWC	Professor	E-mail: <u>achanning@uwc.ac.za</u>
39.	Dr. Wynona Shellabarger	Toledo Zoo	Veterinarian	P. O. Box 45553, 2700 Broadway Toledo, OH 43614 E-mail: dr.wynona@toledozoo.org
40.	Mr. Tim Herman	Toledo Zoo	Spray Toad Keeper	P. O. Box 14030, 700 Broadway Toledo, OH 43614 E-mail: timothy.herman@toledozoo.org
41	Mr. Pritpal Soorae	IUCN RSG	Programme Officer	P. O. Box 45553, ABU DHABI E-mail: psoorae@cad.ac
42.	Ms. Alyssa Borek	WCS/Bronx Zoo	Spray Toad Keeper	P. O. Box 2300, S. B'vd Bronx NY TEL: 718 – 220 - 5042 E-mail: aborek@wcs.org
43.	Dr James P. Gibbs	State University of New York	Professor	P. O. Box 250, illick Hall Syracuse, NY 13210 USA TEL: 315 474 - 1772 E-mail: jpgibbs@esf.edu
44.	Ms. Kerryn Morrison	CBSG	Modeler	P. O. Box X11 Parkview, 2122, SA TEL: +2711486-1102 E-mail: kerryn@ewt.org.za
45	Dr. D McAloose	Wildlife Conservation Society (Bronx Zoo)	Head Department of Pathology	TEL: +718 220 7105 E-mail: dmcaloose@wcs.org
46.	Dr. Allan Pessier	Zoology Society of San Diego	Pathologist	P. O. Box 120551, San Diego 91 9204 TEL: 619 – 415 - 3091 E-mail: <u>apessier@sandiego.org</u>

S/No.	Name of Participant	Organization	Position	Contact Information
47.	Dr. Jennifer Pramuk	Bronx Zoo/Wildlife Conservation Society	Curator of Herpetology	P. O. Box 2300, Southern Boolevand Bronx, NY 10460 TEL: (718) 220 - 5157 E-mail: jpramuk@wcs.org
48.	Ms. Yolan Friedman	CBSG Southern Africa/ Endangered Wildlife Trust	CBSG Network Convenor	E-mail: <u>yolan@ecu.org.za</u>
49.	Mr. Peter Hawkes	Afribugs	Director	P. O. Box 12951, Onderstepoort South Africa Bronx, NY 10460 TEL: + 27125467289 E-mail: <u>phawkes@iafrica.com</u>
50.	Mr. Gerry Marantelli	ARC		E-mail: gerry@frogs.org.au
51.	Dr. John Gerstle	Hydrosphere	Senior Water Resources/ Environment Engineer	P. O. Box 102, walnut St. Bouldes Co 80302 USA E-mail: jhg@hydrosphere.com
52.	Dr. Che Weldon	North – West University	Lecturer	P. O. Box 19242, Noordbrug 2522 TEL: +27(0) 182992375 E-mail: <u>che.weldon@nwu.ac.za</u>
53.	Mr. Andrew Odum	Toledo Zoological Society	Interim Director of Zoological Operations and Curator, Department of Herpetology	PO. Box 140130 2700 Broadway Toledo, OH 43614 E-mail: <u>RAOdum@aol.com</u>
54.	Mr. Renatus Mutabuzi	ITV/Radio One	Reporter	P. O. Box 4374, DAR ES SALAAM TEL: 0784 – 426242 E-mail: <u>rennatus@yahoo.co.uk</u>

S/No.	Name of Participant	Organization	Position	Contact Information
55.	Ms. Kulthum Ally	TVT/RTD	Reporter	P. O. Box 9191 DAR ES SALAAM
				TEL: 2700464
				E-mail: <u>kkalu2000@yahoo.com</u>
56.	Mr. Austin Beyudi	The Guardian	Reporter	P. O. Box
	5		-	DAR ES SALAAM
				TEL: 0756 6725990
				E-mail: <u>benzina-83@yahoo.com</u>
57.	Mr. Isakwisa	Star TV	Reporter	P. O. Box 6404,
	Mwaifuge		_	DAR ES SALAAM
				TEL: 0713484228
58.	Mr. Lucas Liganga	Thisday	Journalist	P. O. Box 479,
				DAR ES SALAAM
				TEL: 0787 - 060000
				E-mail: <u>ligangalucas@yahoo.com</u>
59.	Mr. Innocent P. M.	Vice President's Office	Head of Communication	P. O. Box 5380,
	Mungy			DAR ES SALAAM
	65			TEL: 2126281
				E-mail: <u>pmungy@yahoo.com</u>
60.	Mr. Ali Meja	Vice President's Office	Photographer	P. O. Box 5380,
	-			DAR ES SALAAM
				TEL: 2126281

Kihansi Spray Toad PHVA

Bagamoyo, Tanzania 14-17 May 2007

Final Report



Appendix III Participant Questionnaire Responses

What do you hope will be accomplished in this Workshop?

- General plan which will make sure that spray toads are surviving.
- I hope that the participants will arrive at a decision to ensure the survival of the spray toads while maintaining the best interests of the Tanzanians.
- A viable plan for the reintroduction of the KST back into the gorge if possible
- A plan to search for KST in other parts of Tanzania, and a comprehensive plan for conservation of the gorge and monitoring to ensure the re-surfacing of the KST in the wild.
- Consensus of problems and recommendations for future actions related to the Kihansi Gorge and KST
- Long-term conservation of the KST
- To find a way to ensure the existence of the KST
- A management plan to ensure the survival of KST that can be implemented and sustained in Tanzania.
- To make sure that the West does not send a dangerous pathogen back to Africa, but I don't really care about the Spray Toad. But if we can save it at the same time, I won't complain.
- Develop a plan to determine if the KST can be reintroduced/recover.
- A recovery plan for the KST in place.
- Create a viable action plan for KST reintroduction and survival, identifying all issues that are present and to help outline a strategy for discussing these.
- Development of a comprehensive plan to ensure the long-term survival of the KST and it's natural habitat.
- Develop a plan of action to ensure the long-term survival of the KST, if possible including a strategy to restore the species into the ecosystem in which it evolved.
- A plan to aid in the restoration of the KST in Tanzania.
- KST survival strategies based on the scientific research done and prepared.
- A plan to sustain the future of the KST.
- Develop a means of reintroducing KST at the Kihansi gorge.
- Input for a rigorous species recovery plan, and technical guidelines for the management of a captive KST population.
- A workable recovery plan for the KST
- Decisions on how to move ahead with KST issues; reintroduction, *in-situ*, captive breeding, etc.
- Create an environment conducive to the recovery of the KST.
- A feasible and implementable KST recovery plan.
- Compile information about KST disappearance and come up with a recovery action plan.
- Guidelines for the management of KST and a recovery plan. Environment flow requirement for KST.
- Feasible strategies on the reintroduction of the KST. This workshop will solicit the factors that have affected the KST.
- KST recovery plan will be in place.
- Concrete recovery plan for conserving the critically endangered KST.

- Realistic recovery plan for the KST, timeline for its implementation, and technical guidelines for KST management *in situ* and *ex situ*.
- A recovery plan for the captive KST, a report detailing the KST as a flagship species in relation to the build environment, and a body of knowledge and information exchange and accumulation.
- A strategic KST recovery plan and a plan to combat KST diseases.
- A strategy to protect the KST from extinction.
- The strategy and action plan for the reintroduction and future survival of the KST.
- Strategic plan which will give solutions to the limitations of reintroducing KST back into the wild, and control the pathogen outbreak in the gorge.
- A plan to reintroduce KST in the gorge.
- Have a strategy and action plan to ensure the survival of the KST in place.
- Solutions to restore the toad habitat and reintroduce the toads. Set up a captive breeding facility in Tanzania.
- A solid, working plan to save the KST from extinction.
- Agreement on how to restore/conserve/protect the Kihansi gorge ecosystem considering the needs of the people of Tanzania.
- KST recovery plan including a possibility of reintroducing the KST in Tanzania. A plan to establish a captive facility for KST in Tanzania.
- Clear understanding of the trade-offs among various management alternatives for the persistence of the KST. This information will then be made available to authorities for making decisions on how best to move forward and maintain this species.
- A feasible, viable and realistic recovery plan.

What do you wish to contribute to the workshop?

- TENESCO should set the bypass flow of $2 \text{ m}^3/\text{sec}$
- My knowledge of captive amphibian husbandry, natural history and evolution.
- Expertise in extinction modelling, husbandry and biology.
- Contribute the knowledge of the community socio-economic activities in the catchment areas.
- General animal health-related perspective and specific in particular those associated with infectious disease and other pathology.
- Experience in gorge as to conditions under which KST was found.
- Information on the original KST population in the gorge.
- Knowledge of implementing international goals at a local level.
- Knowledge of amphibian biology, monitoring amphibian disease and epidemiology, amphibian breeding/reintroduction, amphibian biosecurity and quarantine.
- Expertise on amphibian diseases, and disease management as well as development/application of disease diagnostic methods.
- Discussion of the complex task of maintenance of the recovery of the KST, and suggestions as to how to go about it.
- Knowledge and expertise in amphibian medicine.
- Understanding of the physical and biological structure of the spray wetland ecosystems to assist both in captive breeding programs and in evaluating KST introduction/reintroduction options.

- Knowledge of the biology and captive husbandry of KST population.
- Management of the ecosystem.
- Restoration of the upper catchment of Kihansi for supporting the downstream life system.
- Conservation of the upper catchment for continuous supply of river flow with water for both the gorge and electricity supplies.
- Knowledge of forestry research and to control the fungus.
- Input to the creation of a species recovery plan based upon experience designing and supervising LKEMP.
- Research coordination to achieve desired objectives, and indentify real problems facing the KST in order to have appropriate mitigation measures.
- Consideration of practical issues associated with KST management alternatives
- Environmental management plan including compliance of water discharge.
- Knowledge on wildlife species conservation in Tanzania.
- All the possible baseline information about KST in the wild, and any other information such as local beliefs on the disappearance of the KST.
- Catchment management and institutions.
- Study of ecotoxins, especially water pollutants and sediments.
- Dissemination of information of issues raised.
- Ideas in various aspects concerning KST. Reintroduction plan as well as habitat restoration.
- As former World Bank Task Team Leader, I would like to contribute LKEMP project implementation experiences. Transforming or putting plans into action by describing financial arrangements.
- Sustainability of the ecosystem through environmental management.
- My experience in operation of Kihansi hydropower plant in connection with KST.
- Role of tropical forests in watershed conservation.
- General ecology, ecosystem management for the survival of KST.
- Habitat viability and water use issues.
- Information on the vegetation of the upper spray wetland (main habitat of KST).
- Knowledge of insects as food for KST in the gorge and experience and probably how best the KST can survive.
- Suggest ways of restoring the habitat at Kihansi gorge wetlands.
- My experience with captive husbandry and breeding.
- Knowledge of pertinent amphibian disease and conservation.
- Amphibian/KST ecology.
- Technical assistance with PVA, general knowledge of amphibian population biology, knowledge of Kihansi ecology.
- Information on reintroduction.